ASIA-EUROPE ENVIRONMENT FORUM

Sustainable Development Goals and Indicators for a Small Planet

Securing Means of Implementation in Viet Nam











Published by: Asia-Europe Foundation (ASEF) 31 Heng Mui Keng Terrace Singapore 119595

Designed and Printed by: Xpress Print Pte Ltd 61 Tai Seng Avenue #03-03 Crescendas Print Media Hub Singapore 534167

ISBN: 978-981-09-5364-5

Views expressed here do not necessarily reflect those of the co-organisers, publisher or editors of this volume.

This publication is made with the financial support of the Asia-Europe Environment Forum (ENVforum) Partners: Asia-Europe Foundation (ASEF), Government of Sweden through Regional Asia Environment Conference Support Programme administered by Stockholm Environment Institute (SEI), Hanns Seidel Foundation (HSF), ASEM SMEs Eco-Innovation Center (ASEIC) and the Institute for Global Environmental Strategies (IGES).

ASEF's contribution is made with the financial support of the European Union.

The views expressed herein are in no way reflective of the official opinion or position of the European Union and the ENVforum Partners.

Sustainable Development Goals and Indicators for a Small Planet Securing Means of Implementation in Viet Nam

Permissions and Rights



This work is licensed under a Creative Commons Attribution-NonCommercial-NoDerivatives 4.0 International License.

You are free to:

Share – copy and redistribute the material in any medium or format

Attribution – you must give <u>appropriate credit</u>, provide a link to the license, and <u>indicate if changes were</u> <u>made</u>. you may do so in any reasonable manner, but not in any way that suggests the licensor endorses you or your use.

NonCommercial – you may not use the material for commercial purposes.

NoDerivatives – If you **remix, transform, or build upon** the material, you may not distribute the modified material.

No additional restrictions — You may not apply legal terms or **technological measures** that legally restrict others from doing anything the license permits.

TABLE OF CONTENTS

LIST	OF CONTRIBUTORS	3
PREF	ACE & ACKNOWLEDGEMENTS	4
LIST	OF ABBREVIATIONS	5
INTRO	ODUCTION	7
RESE	ARCH OVERVIEW	9
CONC	CLUSIONS AND CONSIDERATIONS FOR THE WAY FORWARD	12
1:	GOVERNANCE FRAMEWORK FOR SUSTAINABLE DEVELOPMENT IN VIET NAM: LESSONS LEARNT	15
	Review of the Priority Themes: Poverty & Inequality, Sustainable Agriculture, and Climate Change & Energy	19
2:	GOVERNANCE ARCHITECTURE AND SDG IMPLEMENTATION OPTIONS FOR POVERTY REDUCTION	21
	Relevance, Current Status and Trends	21
	Lead Institutions and Their Roles	24
	Key Policies and Financing Mechanisms	25
	Monitoring and Reporting Mechanisms	26
	Selected SDG Sub-Goal and Its Relevance for Viet Nam	27
	Addressing Multidimensional Poverty	27
	Possible Implementation Mechanisms	30
3:	GOVERNANCE ARCHITECTURE AND SDG IMPLEMENTATION OPTIONS FOR AGRICULTURE	32
	Relevance, Current Status and Trends	32
	Lead Institutions and Their Roles	33
	Key Policies and Financing Mechanisms	34
	Monitoring and Reporting Mechanisms	38
	Selected SDG Sub-Goal and Its Relevance for Viet Nam	39
	Sustainability of Rice Production	40
	Possible Implementation Mechanisms	44

4:	GOVERNANCE ARCHITECTURE AND SDG IMPLEMENTATION OPTIONS FOR CLIMATE CHANGE AND ENERGY POLICIES	16
	Relevance, Current Status and Trends	
	Lead Institutions and Their Roles	
	Key Policies and Financing Mechanisms	
	Monitoring and Reporting Mechanisms	
	Selected SDG Sub-Goal and Its Relevance for Viet Nam	
	Electrification of Remote Areas	53
	Possible Implementation Mechanisms	
REFE	RENCES	
ANNE	EXES	65

LIST OF CONTRIBUTORS

Research Coordinators

László PINTÉR, International Institute for Sustainable Development (IISD) & Central European University (CEU), Hungary

Grażyna PUŁAWSKA, Asia-Europe Foundation (ASEF)

Lead Authors

Vu Hoang DUONG, Vietnam Economic Institute, Viet Nam Nguyen Anh PHONG, Institute of Policy and Strategy in Agriculture and Rural Development, Viet Nam Nguyen Minh KHOA, Institute of Strategy and Policy on Natural Resources and Environment, Viet Nam

Contributing Authors

Nguyen Thu Trang, Project Manager, Hanns Seidel Foundation (HSF) Axel Neubert, Director, Hanns Seidel Foundation (HSF) Moritz Michel, Deputy Director, Hanns Seidel Foundation (HSF)

Other Contributors and Reviewers

Thierry SCHWARZ, Asia-Europe Foundation (ASEF) Dara LEE, Asia-Europe Foundation (ASEF) Wenshan LEONG

PREFACE & ACKNOWLEDGEMENTS

Viet Nam's shift from central planning to a market economy supported by economic and financial reforms has transformed one of the poorest countries into a lower-middle income nation. These actions translated into a significant growth rate and a stable macroeconomic situation.

Assuming the continuation of the reforms, the country has a notable development potential. With the changing socio-economic outlook, sustainable growth will offer new opportunities.

Viet Nam has been very successful in the implementation of the Millennium Development Goals (MDGs). Remarkable progress on poverty reduction, increased quality of life and social security has been achieved over the last 20 years.

As Viet Nam continues its structural reforms and modernisation, the challenges relating to sustainable development and climate change still need to be addressed. Its economic growth generated inequality challenges, food security issues and compromised environmental protection.

At the global level, debate on the post-2015 development agenda and follow-up on MDGs have led to the negotiation of Sustainable Development Goals (SDGs) that are to replace them. The negotiation process was managed by the United Nations through the Open Working Group (OWG), a specialised group that had been tasked with preparing a proposal on the SDGs. Following the completion of the OWG's proposal, further negotiations have been on-going in preparation for the upcoming UN Summit to adopt the post-2015 development agenda.

Viet Nam, a G77 plus China negotiating partner, is an active actor in these negotiations. The importance of knowledge and preparedness for entering multilateral negotiations cannot be underestimated, especially concerning poverty and inequality, climate change and energy, and sustainable agriculture. This publication presents an overview of Viet Nam's experience in these three areas in the context of global SDGs negotiation on means of implementation. It offers options for governance that may support successful implementation of SDGs — based on the experience of MDGs and previous successfully implemented policies in Viet Nam.

The findings of this national country research build on the ENVforum's three-part "Small Planet" series on SDGs:

- 1) Sustainable Development Goals and Indicators for a Small Planet, Part I: Methodology and Goal Framework;
- 2) Sustainable Development Goals and Indicators for a Small Planet, Part II: Measuring Sustainability; and
- 3) Sustainable Development Goals and Indicators for a Small Planet, Part III: Means of Implementation.

The Vietnamese case study is the result of a collaborative research endeavour conducted within the Asia-Europe Environment Forum programme (ENVforum), led by Dr László Pintér and Grażyna Puławska. The researchers involved in the project were Nguyen Anh Phong, Nguyen Minh Khoa, Vu Hoang Duong, Grażyna Puławska and Dara Lee. This study would not have been possible without the support of Thierry Schwarz, Director of the Political and Economic Department in Asia-Europe Foundation (ASEF).

We particularly wish to thank the staff of Hanns Seidel Foundation (HSF) Viet Nam that helped to facilitate and hosted thematic roundtables with experts in Hanoi, Viet Nam.

Grażyna PUŁAWSKA Asia-Europe Environment Forum Secretariat

LIST OF ABBREVIATIONS

ADB	Asian Development Bank
ARDS	Agriculture and Rural Development Strategy
ARP	Agricultural Restructuring Plan
ASEF	Asia-Europe Foundation
ASEM	Asia-Europe Meeting
CC	Climate Change
CDM	Clean Development Mechanism
CEDAW	Committee on the Elimination of Discrimination Against Women
CEMA	Committee for Ethnic Minorities Affairs
CERs	Certified Emissions Reductions
CO ₂	Carbon Dioxide
CPC	Communal People Committee
CPI	Consumer Price Index
CRC	Convention on the Rights of the Child
CTF	Clean Technology Fund
DOIT	Departments of Industry and Trade
DOLISA	Department of Labour, Invalids and Social Affairs
DONRE	Department of Natural Resources and Environment
DPC	District Peoples Committee
ERAV	Electricity Regulatory Authority of Viet Nam
ESI	Environmental Sustainability Index
EVN	Viet Nam Electricity
FAO	Food and Agriculture Organization
GAP	Good Agricultural Practices
GDP	Gross Domestic Product
GHG	Greenhouse Gas
GSO	General Statistics Office
HDI	Human Development Index
IBRD	International Bank for Reconstruction and Development
ICOR	Incremental Capital Output Ratio
IFC	International Finance Corporation
IPP	Independent Power Producer
IPSARD	Institute of Policy and Strategy for Agriculture and Rural Development
JICA	Japan International Cooperation Agency
kWh	Kilowatt-hour
LDUs	Local Distribution Units
M&E	Monitoring and Evaluation
MARD	Ministry of Agriculture and Rural Development
MDG	Millennium Development Goal
MIC	Ministry of Information and Communications

MOET	Ministry of Education and Training
MOET	Ministry of Education and Training
Mor	Ministry of Finance
MOIT	Means of Implementation
	Ministry of Industry and Trade
MOLISA	Ministry of Labour, Invalids and Social Affairs
MONRE	Ministry of Natural Resources and Environment
MOT	Ministry of Transport
MPI	Ministry of Planning and Investment
MRV	Measuring, Reporting and Verification
MW	Megawatts
NAMA	Nationally Appropriate Mitigation Action
NCCC	National Climate Change Committee
NCSD	National Council on Sustainable Development
NPT	National Power Transmission Corporation
NTPPR	National Target Program on Poverty Reduction
NTP-RCC	National Target Program to Respond to Climate Change
NTP-SPR	National Target Program on Sustainable Poverty Reduction
ODA	Official Development Assistance
OSD	Office on Sustainable Development
OWG	Open Working Group
PCs	Power Companies
PPC	Provincial People's Committees
PVN	Viet Nam National Petroleum Corporation
REDD	Reducing Emissions from Deforestation and Degradation
SCSD	Steering Committee of Sustainable Development
SD	Sustainable Development
SDG	Sustainable Development Goal
SEDP	Socio-Economic Development Plan
SEDS	Socio-Economic Development Strategy
SP-RCC	Support Program to Respond to Climate Change
TOE	Tonne of Oil Equivalent
TWh	Terawatt-hours
UNCSD	United Nations Conference on Sustainable Development
UNDP	United Nations Development Programme
UNFCCC	United Nations Framework Convention on Climate Change
UN TST	UN Technical Support Team
USDA	United States Department of Agriculture
VietGAP	Vietnam Good Agriculture Practice
VBCSD	Vietnam Business Council on Sustainable Development
VEPF	Vietnam Environmental Protection Fund
VINACOMIN	Vietnam Coal and Minerals Industries Group
VND	Vietnamese Dong
WB	World Bank

INTRODUCTION

The post-2015 development agenda brings a unique opportunity to improve welfare through poverty eradication, economic advancement, and reversal of the deterioration of the global environment. It offers also an opportunity to convene social and political dialogue about sustainable development at the global, regional and national levels.

This is not the first time the international community has embarked on such an effort. Agenda 21, the non-binding action plan adopted at the 1992 Earth Summit was similarly broad in scope and ambitious in intent (United Nations, 1993). However, while Agenda 21 laid down key priorities and principles, it offered few specifics. Almost a decade later, in 2000, United Nations (UN) Member States agreed on specific Millennium Development Goals (MDGs) after the Millennium Summit (United Nations, 2000). The MDGs were concrete, time-bound and tangible, primarily focused on poverty reduction, but did not substantively touch on many other key aspects of sustainable development.

While there has been progress towards some of the MDGs, the UN Member States at the 2012 United Nations Conference on Sustainable Development (UNCSD) agreed to launch a process to identify a new set of Sustainable Development Goals (SDGs). They agreed that the goals should be limited in number, aspirational and easy to communicate. They also expressed the need for the goals to be applicable to all countries and to address in a balanced way all key aspects of sustainable development. To this end, in early 2013, an Open Working Group (OWG) of the UN General Assembly was established. By September 2014, the OWG developed a draft set of SDGs, and the UN Secretary General issued a Synthesis Report (United Nations, 2014a; United Nations, 2014b). According to the plan, the SDGs would be finalised and adopted in September 2015 by the UN General Assembly at the United Nations Summit on the post-2015 agenda.

This case study offers the opportunity to learn from and expand upon the previous era of development initiatives and the MDGs. It also identifies new challenges, especially considering the broader scope of the SDGs. Key among these challenges is the need to put in place more effective "means of implementation". They are perceived to be critical in translating the commitments outlined in the SDGs into plausible policies that in turn lead to sustainable development outcomes. Related discussions include finance, education, access to technology, research and development, and a wide range of other factors.

The case study's main purpose is to test and demonstrate the feasibility and usefulness of the means of implementation assessment approach at the country level, with particular emphasis on governance, and focusing on high-priority sectors represented by specific SDGs.

Viet Nam has a dynamic economy and a significant tradition of interest in sustainable development, illustrated by several pieces of legislation in effect and institutions with an explicitly stated sustainability mandate. As a lower-middle-income country, Viet Nam has made significant progress in fighting poverty. However, poverty persists particularly among ethnic minorities and the new urban poor, and inequality is rising (Berliner *et al.*, 2013). Viet Nam experienced high economic growth rates recently, but there are significant risks on the environmental front, making Viet Nam vulnerable to climate change, with inadequate infrastructure in handling the impacts associated with rapid growth. Nonetheless, Viet Nam is a very active member of the OWG – sharing a seat with Bhutan and Thailand – and takes a high interest in several aspects of the process, including means of implementation.

Once the SDGs are approved by the United Nations General Assembly in September 2015, Viet Nam, with all other UN Member States, will need to initiate a process to integrate the SDGs with national priorities, identify and pursue necessary policy changes, and ensure the required institutional framework is in place to implement and monitor the goals. This report aims to support ASEM countries and others in this effort by offering a selection of thematic, practical case studies and strategic guidance for national-level SDG implementation. It serves as a start to the longer journey in exploring the different facets of governance in creating effective means of implementation — both within countries and at the transnational level.

This report builds on results of the Small Planet study series on the Sustainable Development Goals and Indicators undertaken by the Asia-Europe Foundation (ASEF) (Pintér *et al.*, 2013; Pintér *et al.*, 2014). These studies built on existing policies and national strategic documents, such as sustainable development strategies and integrated development plans in 14 countries¹ from Asia and Europe. Their common underlying assumption was that while sustainable development progress over the last decades has been uneven and often unsatisfactory, in most cases countries seriously interested in launching a new generation of more effective sustainable development initiatives around the SDGs have a base they can build on.

¹ Australia, Bangladesh, China, France, Germany, Hungary, India, Indonesia, Japan, Poland, Republic of Korea, Singapore, Sweden and Switzerland.

RESEARCH OVERVIEW

This study discusses selected implementation challenges and solutions for the currently formulated post-2015 Sustainable Development Goals (SDGs) by reviewing Viet Nam's experience with implementation of international social and environmental objectives at the national level, and the challenges relating to monitoring of implementation.

This study analyses national governance frameworks for implementing sustainable development objectives, including relevant experience with the MDGs and selected international conventions.

Once the SDGs will be approved by the United Nations General Assembly in September 2015, countries will need to integrate them with national priorities, identify and pursue necessary policy changes, and ensure the required institutional framework to implement and monitor the goals is in place. Thus, this report aims to support ASEM countries in their effort by offering a selection of thematic case studies based on practical experience and strategic guidance for national-level SDGs implementation.

The approach for this report builds on the methodology developed and used in the Small Planet Part I and Part II study series. An underlying hypothesis of the methodology is that the development of the SDGs and related targets and indicators needs to integrate high-level, global sustainability perspectives and the specific contexts of countries. A schematic representation of the approach that was used for the selection of the goals and sub-goals in Part I is shown in Figure 1. The steps shown were implemented through an international experts based process.

The process began with Step 1, with the consideration of global priorities as agreed by The UN Member States at the Rio+20 Conference in 2012. Step 2 involved the selection of national priorities based on high-level national policy documents on sustainable development in the 14 countries within the research. In Step 3, a preliminary set of 11 illustrative goals and related sub-goals was selected — taking into account the global priorities from Step 1, common national priorities from Step 2 and perspectives offered by science and high-level advisory bodies on the SDGs. Once agreed, this draft set of goals and sub-goals was re-mapped in Step 4 on national priorities in the 14 countries to check their universal validity. Based on this, in Step 5, a dashboard of goals in Part II of the report indicators was presented.

This study focuses on the national level challenges relating to SDGs implementation based on three themes selected relevant for Viet Nam: poverty, agriculture, and climate change and energy. The starting point for this research was the system of goals and sub-goals relating to three priority areas. Table 1 shows the goals and sub-goals related to the three themes as presented in the Small Planet Part I study. The Small Planet goals and sub-goals are considered as illustrative, as they preceded the draft SDGs agreed upon by the OWG. Nonetheless, they are closely comparable, and all three Small Planet SDGs selected for this study also happen to be represented in the OWG's set.

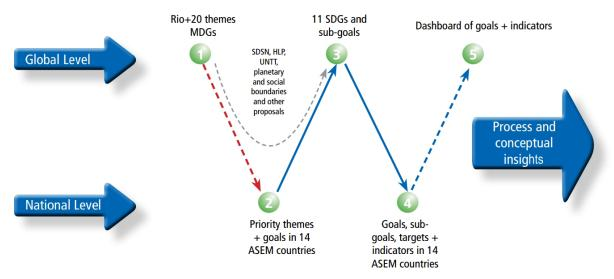


Figure 1: Integrated global-national approach taken in Part I's goal formulation (Pinter et al. 2013)

Priority Themes	Goal Statements	Sub-Goal Statements
1. Poverty and inequality	Poverty and inequality are reduced.	1.1. Intra- and intergenerational social equity for all groups (e.g., women, youth, elderly, indigenous, minorities) is improved.
		1.2 Everybody is above the national poverty line in 2015 by 2030.
		1.3 Income inequality and risk of poverty have been significantly reduced with the social security system in place.
Goal 7: Food security, sustainable agriculture and fisheries	Sustainable agriculture, food security and universal nutrition are	7.1. Access to affordable, nutritious and healthy foods at sufficiency levels (tackling hunger and obesity and avoiding food waste) is ensured.
	achieved.	7.2. Productivity is increased via accelerated conversion to sustainable agriculture, fisheries and forestry.
		7.3. Effective land-use planning and management are in place and assure equitable access to land.
		7.4. The quantity and quality of agroecosystems are maintained without destroying natural ecosystems.
Goal 8: Energy and climate change	Climate change is effectively addressed	8.1 Everyone has access to sufficient energy, and consumption is efficient and sustainable.
	while access to clean and sustainable energy is significantly improved.	8.2 The generation of clean and sustainable renewables is increased.
		8.3 The rate of increase in greenhouse gas (GHG) concentration in the atmosphere is reduced.

Table 1: Goals and sub-goals from Part I of the Small Planet Report covered by the case study in Viet Nam (Pinter *et al.*, 2013) To assess the suitability of Viet Nam's current governance mechanisms and institutions to implement the selected SDGs, a three-step process was followed:

- 1) Mapping of the national experience with the implementation of the MDGs implementation and the existing governance framework for sustainable development with emphasis on the three priority themes selected. This review covered existing governance mechanisms, including key sustainable development-related institutions and their relationships.
- 2) Examining the existing governance architecture of the selected themes, taking into account key aspects associated with means of implementation.
- 3) Selecting a priority topic in each of the three themes:
 - a. eliminating poverty in ethnic minority communities in Viet Nam's Northern areas, where poverty is most prevalent;
 - b. ensuring the sustainability of rice production;
 - c. achieving a 100% electrification target.

This publication built on Viet Nam's position in the OWG negotiations in 2014 and 2015, including the "Common position on Means of Implementation for SDGs" from G77 plus China (United Nations Department of Economic and Social Affairs, n.d.).

Additionally, the report was informed by three half-day thematic consultations organised in November 2014 in Hanoi, Viet Nam on the three thematic areas with thematic experts, relevant governmental agencies and international organisations. Besides contributing to the substance of the research, the consultations also confirmed increasing policy interest in the SDGs and the general importance of engagement in making sustainable development contextually relevant for given stakeholders.

CONCLUSIONS AND CONSIDERATIONS FOR THE WAY FORWARD

Implementation of the SDGs will require efforts of multiple stakeholders at different governance levels. Given the number of goals and targets being currently considered in the negotiation process, there is a need for countries to decide on national targets that can contribute to the global goals according to their capacity and strategic development priorities at the national level.

The task of implementing SDGs will be a complex one. Financing specifically allocated to SDG implementation will be limited, therefore it is crucial to plan ahead and have a realistic agenda in place. It would be also useful to make an overview of existing policies and financing mechanisms that already address SDGs-related areas (as was done in this study for limited thematic scope). This overview can help to avoid doubling the structures dedicated to implementing similar issues and build on existing mechanisms that have already been established.

This country study presents an overview of policy mechanisms already in place in Viet Nam, on which the SDG implementation framework could build. Taking into account Viet Nam's rich experience in achieving the MDGs, the SDG's implementation should, to the extent possible be based on already existing and tested governance and institutional frameworks.

While the SDGs' implementation challenges usually refer to the lessons learnt from the MDGs, for the MDGs, the task was easier. MDGs were limited in number, tangible and relatively easy to measure. They were supported by resource mobilisation and support from various financial institutions, development agencies and non-governmental organisations. The challenges related to SDGs are much greater due to broader scope and ambition level and a more complex geopolitical environment.

At the national level it would be up to countries to determine their own targets and monitoring systems in order to comply with international commitments and reporting requirements. In order to ensure their successful implementation, it is important to take into account that some SDGs may be quite expensive to implement, particularly where targets and baselines are far apart and the gap is challenging and costly to close. Therefore, building on existing structures is pivotal for their future. As SDGs are universal, it will be essential to adjust them to the national and local contexts. This will allow greater ownership instead of joining another international agreement with little hope of actually implementing it.

In order to make implementing SDGs realistic, it is recommended to:

- 1) look at existing national governance mechanisms, documents and sectoral strategies and map how can they be used to advance the SDGs;
- 2) identify national SDGs and related priority targets while keeping available resources and capacities in mind;
- 3) be clear about the scale of external funding if a key SDG cannot be implemented based only on domestic resources; and
- 4) build on the MDG experience when setting up implementation and monitoring frameworks.

Following this approach with a limited number of proposed targets and mainly domestic resource mobilisation may require actions such as:

- improving tax collection;
- addressing corruption;
- facilitating access to banking, financial services and insurance (especially for the poorest);

- as much as possible eliminating subsidies on fossil fuels and on agriculture;
- providing support for sustainable practices through policy adjustment and new policy development;
- internalising the external costs to the environment and society into economic policies and transactions.

Viet Nam's performance in the environmental and social dimensions of sustainable development has also improved over the last decades, as measured by the Human Development Index (HDI) and the Environmental Performance Index (EPI) (UNDP 2014, EPI 2014). Viet Nam is entering the era of the new global development agenda beyond 2015 with significant momentum.

Yet, as this report shows, the country still has a long way to go before it achieves a medium-level development status. While some earlier problems continue to persist, new ones have emerged, such as growing inequality, pockets of enduring poverty, and production inefficiencies. Viet Nam is possibly even further from achieving sufficient advances in environmental and social sustainability, indicated by concerns about vulnerability to climate change, ecosystem degradation and the loss of natural resources (Government of Vietnam, 2012).

Building on Existing Foundations

One of the key assumptions in ASEF's Small Planet report series was that national efforts to develop and implement SDGs should build on existing structures and institutions. In all Small Planet countries national strategies and governance structure address to some extent the SDGs identified by the OWG. Moreover, Viet Nam has significant experience with MDG implementation that will help with addressing SDGs. The review of Viet Nam's existing sustainable development governance architecture revealed high-level and sector-specific policy frameworks that facilitate the implementation of policies and programmes in various sector contexts.

At the highest level, the National Council on Sustainable Development is responsible for goal-setting and coordination, assisted by a Sustainable Development Office. Another relevant cross-cutting national programme is the Green Growth Action Plan for 2014–2020, which aims for "green and inclusive growth" at the sector level. The Ministry of Agriculture and Rural Development implements the Action Plan through master plans and strategies. In the energy sector, Viet Nam's National Energy Development Strategy until 2020 and vision for 2050 is already in place and represents a starting point. Both include long-term goals and targets that are crucial for considering SDGs implementation in the respective sectors. More specific instruments, such as the National Power Development Plan 2011–2030 provide the basis for getting the work done at the operational level.

Given the country's administrative structure, cross-scale coordination between the national, provincial and municipal levels is as important as the coordination between ministries and sectors. Effective crossscale coordination can help decentralise delivery, in line with the principle of subsidiarity, and delegate responsibility to levels of governance best equipped for getting the work done. The Ministry of Natural Resources and Environment's role as a coordinator of climate change activities at the national level, supported by Provincial Climate Change Committees, is a good example.

As a conclusion, Viet Nam may start SDG implementation planning by making use of existing mechanisms and structures accompanied by an improved ability to mobilise resources.

Role of Investment

The role of investment is important, whether in the context of assisting farmers to adopt more resourceconserving and higher-productivity methods, or improving the skills and capabilities of the persistently poor in ethnic minority areas. It plays a role also in sync with the intention to gradually shifting Viet Nam from a position of being largely a producer of basic commodities (such as low-quality rice) to that of higher valueadded commodities. This involves better know-how and education, important both in its own right as an SDG, but also as a conduit to achieve other goals.

Investment acts as an enabler. While government finance was dominant in the past, there is now an increasing role for the private sector, potentially including foreign investors. The Ministry of Finance will of course continue to play a major role, such as stepping in with programmes in areas that are financially

unviable for the private sector, where compensation is needed under social programmes (e.g., energy subsidies for the poor), or where public procurement can help increase innovation, as in the case of renewable energy.

Solutions Addressing Emerging Challenges

Closing the gap between new SDGs and present status will require revisions in existing policy instruments, to accommodate an adequate response to the multidimensional nature of poverty - as opposed to simply a function of income.

In line with the shift to the active involvement of a wider range of actors, bottom-up initiatives and the role of the market, voluntary mechanisms and market-based instruments would need to play a more significant role. Some of these are already present and were reviewed in the report. VietGAP is an example of an agricultural production standard customised to Viet Nam — but grounded in an international system that can help meet environmental goals and targets relating to agriculture — while also leading to better value-added products that command a higher price, and thus contributing to improved livelihoods in rural areas. The Prime Minister's endorsement of VietGAP shows that high-level leadership support helps to implement sustainable development as it recognises the importance of such mechanisms.

Monitoring and Review

One of the conditions of effective and accountable governance is the existence of robust and credible monitoring, review and reporting mechanisms. These mechanisms should include a set of clear performance indicators, tied to the goals and targets.

While this study revealed a number of reporting mechanisms at the sector level, it was also obvious there is a need for robust performance indicators. The development of such reporting and review mechanisms can build on the indicator system that are being developed for the SDGs by international organisations, as well as Viet Nam's own statistical and monitoring capacities. Furthermore, given the relevance of the SDG agenda for society as a whole, there is a need for transparency monitoring and review, by making its results available to the public in a straightforward form understandable for non-technical audiences.

1: GOVERNANCE FRAMEWORK FOR SUSTAINABLE DEVELOPMENT IN VIET NAM: LESSONS LEARNT

Over the last 20 years of its *Doi Moi* economic reform, Viet Nam has issued a large number of programmes and strategies for economic development. The government only started to focus on sustainable development in recent years. In preparation for the Earth Summit in Rio de Janeiro in 1992, the Vietnamese government had, for the first time, approved a "National Plan for Environment and Sustainable Development 1991–2000: Framework for Action".

In August 2004, the Strategic Orientation for Sustainable Development (Vietnam Agenda 21) was approved. It created the legal foundation for a more comprehensive concept of sustainable development (Nguyen, 2012). Agenda 21 was referred to in the subsequent Socio-Economic Development Plan for 2006–2010 (SEDP), where the approach of "rapid and sustainable development"for the industrialisation and modernisation for Viet Nam was announced. The latest Socio-Economic Development Strategy (SEDS) for 2011–2020 also states, "rapid development in close linkage with sustainable development represents an all-thru requirement in the Strategy" (Government of Vietnam, 2012).

To achieve the goals of Agenda 21, Viet Nam has established an institutional framework. It is led by the National Council on Sustainable Development (NCSD) and a Sustainable Development Office in the Ministry of Planning and Investment, which serves as the standing office of the NCSD (Figure 2). The NCSD is mandated to advise the Prime Minister, to guide the implementation of the Vietnam Agenda 21 at the national scale, and to monitor and assess the implementation of sustainable development objectives in the country. Sustainable Development Offices have also been set up at the ministerial and local levels (Government of Vietnam, 2012). In addition, Viet Nam has established the Vietnam Business Council on Sustainable Development (VBCSD).

The Steering Committee for Sustainable Development (SCSD) of the Ministry of Agriculture and Rural Development (MARD) was established in June 2013 (Decision No. 1276/ QD-BNN-TCCB dated 05/06/2013). The SCSD is chaired by Vice Minister Dr Vu Van Tam, who is also a member of the NSCD, and 13 members from following departments: Planning (as Standing Office); Finance; Science, Technology and Environment; International Cooperation; Crops Production; Livestock Production; Irrigation; Aquaculture Development; Administration of Forestry; Academy of Forest Sciences; Academy of Agriculture Sciences; and the Institute of Policy and Strategy for Agriculture and Rural Development (IPSARD). The SCSD is mainly financed by the state budget.

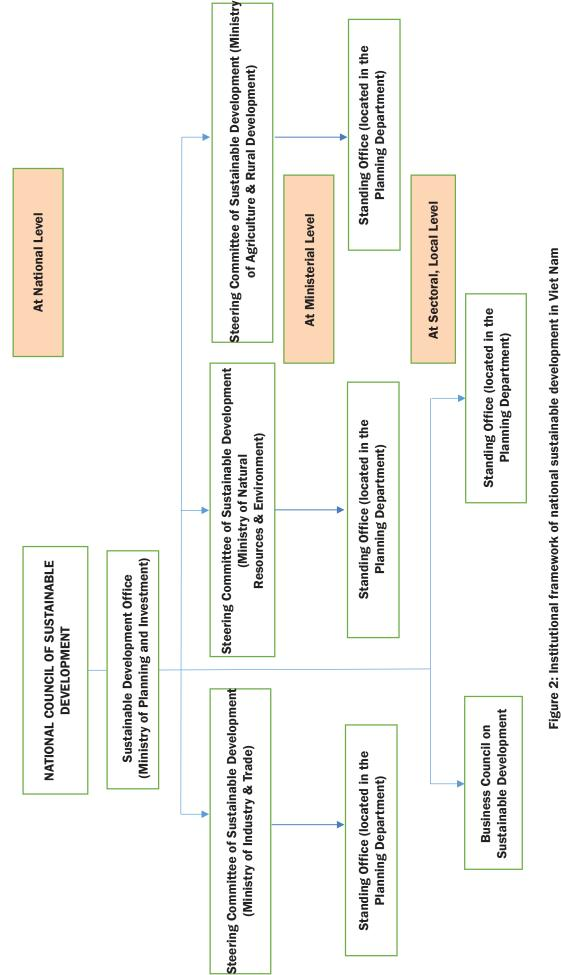
The main tasks of the SCSD are to:

- develop a programme/action plan for sustainable development of the agriculture and rural development strategy (ARDS) for the 2015–2020 period;
- integrate Viet Nam's SEDS 2011–2020 into the policymaking process; develop and implement development strategy and plan for the ARD sector;
- develop sustainable development criteria in accordance with special conditions of the ARD sector, based on national sustainable development target;
- monitor and evaluate sustainable development targets, within the criteria of the ARD sector;
- improve awareness and capacity of the system of the ARD sector regarding sustainable development and green growth;
- update information, policy and tools relating to sustainable development and green growth;
- monitor and evaluate sustainable development and green growth;
- share lessons learnt and research tools.

Other ministries, including the Ministry of Natural Resources and Environment (MONRE) and the Ministry of Industry and Trade (MIT), issued decisions to establish their own steering committees of sustainable development, each with their own standing offices located within their respective planning departments (Figure 2).

The steering committees of each of these ministries have the task of annually reporting the results of the Sustainable Development Strategy and the implementation of sustainable development indicators for each sector to the Sustainable Development Office located in the Ministry of Planning and Investment. This monitoring is ultimately reported to the Prime Minister through the NCSD.

Figure 2 the following page illustrates the institutional framework of the various bodies involved in sustainable development activities in Viet Nam, followed by Figure 3 which illustrates the flow of reporting from the ministerial/sectoral level to the national level.





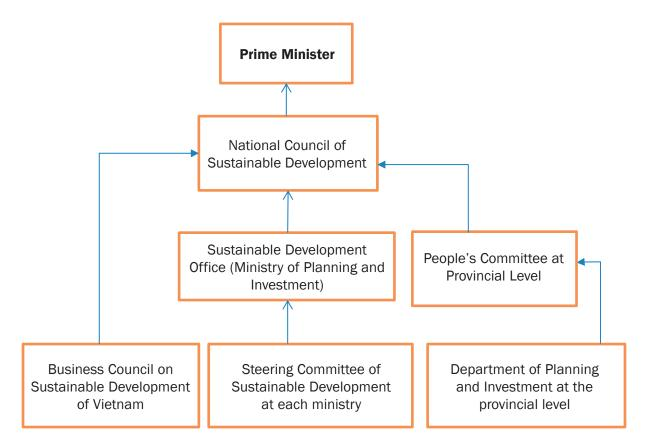
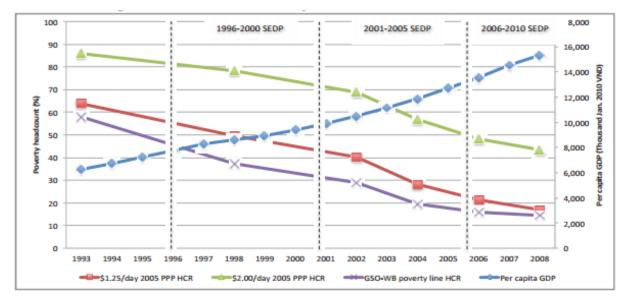


Figure 3: Monitoring and reporting system of sustainable development activities in Viet Nam

Review of the Priority Themes: Poverty & Inequality, Sustainable Agriculture, and Climate Change & Energy

It is clear that the last few decades of reform in Viet Nam have brought about overall economic growth, which coincided with a dramatic reduction in poverty during the same period, even if at a cost of increasing inequality (Beresford, 2008; Figure 4).





Though Viet Nam's development has been commendable, the question remains: To what extent is Viet Nam's roadmap to development sustainable for future generations? Its current performance in sustainable development is important, not only in assessing present living conditions and in determining how Vietnamese growth can be maintained in the future, but also in placing the policies and governance structures outlined in the next chapters in context.

As outlined in the World Bank's 2012 development report entitled "Well Begun but Not Yet Done: Progress and Emerging Challenges for Poverty Reduction in Vietnam," Viet Nam still faces several challenges in relation to poverty and inequality in the nation (World Bank, 2012, p. 30):

The task of eradicating poverty is not finished for two reasons:

- standards have changed. By the end of the 2006–10 SEDP, Vietnam's system for measuring and monitoring poverty no longer adequately captured the living conditions of the population. The GSO-WB [General Statistics Office of Viet Nam and the World Bank] poverty lines were set in the mid-1990s and did not reflect the consumption patterns or broader aspirations of the population today;
- many of the erstwhile poor remain vulnerable to slipping back into poverty. Weather shocks, health shocks, and income shocks are widespread and, in some areas, rising.

The Vietnam Academy of Social Sciences' 2011 report on "Poverty Reduction in Vietnam: Achievements and Challenges," also outlines challenges remaining in sustainable agriculture, as well as energy and climate change (VASS, 2011):

The overwhelming majority of labourers in the [agricultural and non-agricultural informal] sectors are excluded from mandatory social security contributions and only few, if at all, participate in the voluntary scheme. [...] Vietnam is arguably short of arable and productive land for agricultural production.

[...] Electricity supply has been falling even further behind the rapidly rising demand, resulting in higher frequency of power outage with increasingly negative impacts on production, business activities, and daily living.

[...] Finally, climate change, which is one of the central issues on the global agenda at present and has actually started to affect various disaster-prone regions in Vietnam, is bound to come up prominently in the immediate future. Vietnam should therefore proactively engage in this global agenda and seek to understand well the poverty and distributional impacts of climate change to be able to intervene appropriately and promptly.

Viet Nam's development in the past few decades has also meant improvement in the access to sources of energy, as seen in the increasing percentage of the population that use electricity as a main source of lighting, from 48% in 1993 to 98% in 2010. The Land Law of 1993 – as part of the *Doi Moi* reforms – also brought with it land rights and a spike in agricultural growth, culminating in Viet Nam becoming one of the world's largest rice exporters by the end of the 2000s (World Bank, 2012).

Given the challenges that Viet Nam needs to face, and the inter-related nature of issues to overcome in the three thematic areas, it will be important that the nation learns from its previous experience in implementing the Millennium Development Goals (MDGs). Both the strengths and weaknesses of Viet Nam's undertaking of the MDGs will need to be taken into consideration in order to effectively implement its future set of SDGs.

2: GOVERNANCE ARCHITECTURE AND SDG IMPLEMENTATION OPTIONS FOR POVERTY REDUCTION

This chapter looks at the initiatives that have been undertaken to tackle poverty and inequality at the national and local levels. It begins with an overview of the poverty initiatives that have been undertaken in Viet Nam since 2005 and of the challenges of poverty that remain today. This is followed by a study of the lead institutions and their roles in carrying out poverty reduction programs in each of these initiatives, as well as mechanisms of intra-organisational cooperation. This chapter also presents key policies, mechanisms for funding, and monitoring and reporting systems relating to poverty reduction. This is done to identify strengths and weaknesses in Viet Nam's past poverty initiatives that need to be addressed for future implementation of sustainable poverty reduction.

As a specific example of a solution to shortcomings of Viet Nam's past poverty reduction initiatives, this chapter proposes a multidimensional method of measuring poverty, arguing that changing the measurement of poverty from a monetary index (i.e., income-based) to a multidimensional one is an important improvement in the poverty reduction process. Based on this concept, the chapter concludes with possible implementation mechanisms of poverty reduction initiatives that would ensure sustainable poverty reduction through the acknowledgement of multidimensional poverty.

Relevance, Current Status and Trends

As of 2015, Viet Nam is in the final stage of implementing the MDGs. Among the eight MGDs, Viet Nam has excelled in rapidly achieving MDG 1: to eradicate extreme poverty and hunger. This remarkable achievement of poverty reduction is thanks to policies on poverty and strong support from the government and development partners. Viet Nam's policymaking capabilities for poverty reduction have seen consistent improvement, and coverage from such policies has become ever broader. In fact, poverty reduction features strongly in many socio-economic programmes, projects or activities. However, it is worth noting that the nature of poverty has also been changing over time. Hence, it is crucial to adopt relevant policies that address current issues in poverty reduction in Viet Nam.

1. Poverty initiatives in Viet Nam

Since 2005, Viet Nam has implemented numerous poverty reduction programmes and the government issued around 70 poverty-related documents from 2005 to 2012. They included more than 10 government decrees, 30 decisions of the Prime Minister and, most notably, two main government resolutions, including a Resolution dated 27 December 2008 on rapid and sustainable poverty reduction for 61 poor communes, and a Resolution dated 19 May 2011 on the direction of sustainable poverty reduction for the period of 2011–2020.

There are typically two types of poverty-related policies: general policies for the poor and poor households across countries, and specific policies for the poor and poor households in the poor districts, coastal areas and exceptional, difficulty-stricken communes.

This chapter will focus on Viet Nam's most recently completed poverty reduction initiative, the National Target Program on Poverty Reduction (NTPPR) 2006–2010. After concluding the programme in 2010, the government began including a sustainability factor within the national target programme on poverty reduction by issuing Decision 1489/QD-TTg and establishing the National Target Program on Sustainable Poverty Reduction (NTP-SPR) 2012–2015, which is currently on-going. Strengths and shortcomings of NTPPR 2006–2010 will be discussed to provide policy guidance on governance and financing structures that would help NTP-SPR 2012–2015 accelerate sustainable poverty reduction by 2020.



Figure 5: Viet Nam's key poverty-reduction policies since 2001

In 2007, the government approved the aforementioned NTPPR 2006–2010. This programme can be considered as a successful example of poverty reduction activities in Viet Nam, with clear objectives, beneficiaries and a sound governance mechanism.

The general objectives of the programme for this period were: "To speed up poverty alleviation and limit relapse into poverty; to consolidate the results of poverty alleviation efforts and create opportunities for households which have escaped from poverty to become well-off; to improve living and production conditions in poor and exceptional difficulty-stricken communes; to raise the quality of life of poor households and limit the widening of the gap in terms of income and living standards between urban and rural areas, delta and mountainous areas, and rich households and poor households" (The Prime Minister, 2007).

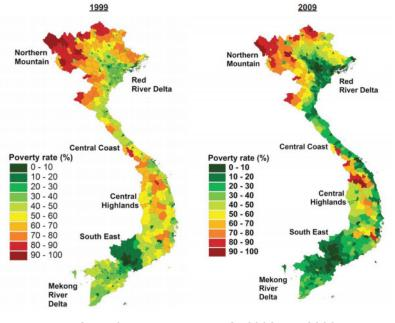
The implementation of NTPPR 2006–2010 resulted in several positive outcomes. Compared to, Two out of programme's three initial objectives exceeded expectation. The poverty rate in Viet Nam was reduced from 18.1% in 2006 to 9.45% in 2010, and 57.51% of exceptional, difficulty-stricken coastal and island communities escaped exceptional difficulties. Furthermore, policies on preferential credit loans have provided 6.2 million poor individuals with credit, against an initial target of 6 million. Vocational training for the poor provided a four-year exemption of vocational training fees for 150,000 people, of which 60% ultimately gained employment. The programme also granted 150,000 health care cards for the poor. Moreover, 180,000 cadres were engaged under the programme in capacity-building training on poverty reduction. The initial target was 170,000 cadres.

After NTPPR 2006–2010, Viet Nam is now implementing NTP-SPR 2012–2015. The new programme not only factors in sustainability but also indicates some basic changes in governance mechanism in order to enhance participation at the local level (The Prime Minister, 2012).

2. Remaining challenges

Although poverty reduction in Viet Nam has been remarkable, there are some challenges that may threaten its sustainability.

Chronic poverty for the most vulnerable group. The degree and speed of poverty reduction vary across geographic and demographic groups because of variation in participation in the social and economic development process (Nguyen et al, 2012). Furthermore, the poverty reduction rate has slowed over time. The majority of remaining poor households are in rural and mountainous areas, which are mainly populated by the ethnic minorities, as illustrated in Figure 6 (Ibid).





Due to the fact that the poorest regions are populated mainly by ethnic minorities, one could argue that ethnic minority groups are among the most vulnerable in Viet Nam. Ethnic minorities account for 50% of the national total of poor households. The average income of ethnic minority households is one-sixth of the national average. The Central Highlands and the Northern Uplands have the highest poverty rates in the nation. Moreover, income inequality tends to increase across regions and localities over time (Table 2).

Years	2	2004	2006	2008	2010
National average	(0.37	0.36	0.36	0.39
By area					
Urban	(0.33	0.33	0.35	0.39
Rural	(0.30	0.30	0.31	0.33
By ethnicity					
Kinh	(0.35	0.34	0.34	0.37
Non-Kinh	(0.31	0.30	0.31	0.33
By region (8 regions)					
Red River Delta	(0.35	0.35	0.35	0.40
North East	(0.34	0.34	0.34	0.36
North West	(0.36	0.37	0.38	0.42
Central Coast	(0.31	0.32	0.31	0.34
South Central Coast	(0.34	0.32	0.32	0.34
Central Highlands	(0.36	0.36	0.35	0.37
South East	(0.35	0.35	0.36	0.40
Mekong River Delta	(0.32	0.30	0.31	0.32

Table 2: Income inequality in Viet Nam (Gini by expenditure²)

(Sources: GS0, 2010; GS0, 2008; GS0, 2006; GS0, 2004)

Resilience of the near poor. The proportion of the near poor remains significant, as this group could easily lapse into poverty if faced with natural or economic shocks. The proportion of households in 2010 lapsing into poverty in 2012 was 4.2%, accounting for 36.5% of total poor households in that year. Poor and low-income households are highly vulnerable to external and internal risks at community, household and individual levels. Natural disasters, extreme weather events and illness are among the highest threats to these households' living standards. This is particularly true for households in disadvantaged areas, such as the Northern Uplands, the Northern Central and the Central Coastal Areas, where extreme weather events occur at an increasing frequency and households have limited access to social protection and financial support (Dang et al, 2013).

Urban poverty. People in rural areas tend to move to urban areas, where they often become the poorest and most vulnerable groups. Poor urban residents suffer from a shortage of social capital, lack of capacity to find alternative livelihoods and lack of access to public services and social protection. In addition, high costs of living and inflation in cities aggravate the economic performance of vulnerable groups (Dang et al, 2013).

Higher education: Viet Nam's Human Opportunity Index (HOI) for primary education is 95.07, indicating that Vietnamese children have close to universal access to primary education. However, the HOI for secondary education is lower, at 78.33, as the opportunity cost of sending children to school at this age is higher (Son, 2012). Opportunities for education are not equitable across age cohorts and household incomes.

² Gini by expenditure measures the extent to which the distribution of expenditure among individuals or households within an economy deviates from a perfectly equal distribution (World Bank, n.d.).

Lead Institutions and Their Roles

There have been some changes in the implementation mechanism of the NTPPR 2006–2010 compared to the NTP-SPR 2012–2015.

1. Period 2006–2010

A steering committee was set up in the government to take responsibility for implementing the NTPPR 2006–2010. Members of this committee were representatives of concerned ministries and branches. In the implementation process a coordinating office in the Ministry of Labour, Invalids and Social Affairs (MOLISA) was the programme's standing body to assist the committee and coordinate collaboration among concerned ministries and branches. Additionally, MOLISA played a monitoring role to inspect and supervise the implementation of the programme at all levels. Other concerned ministries were also authorised to take charge of issues relevant to their respective ministerial mandates.

At the lower level, the responsibilities of localities were to mobilise resources and organise the implementation of the programme under the direction and guidance of the government's Steering Committee and functional ministries and branches; to assign and decentralise the responsibilities for the implementation of the programme to branches and departments at each level on the principle of further decentralising powers and raising the sense of responsibility at the grassroots level; to direct the effective integration of the programme and projects implemented in localities; and to regularly inspect and supervise the implementation of the programme and programme and prepare annual reports (The Prime Minister of Government, 2007).

An organisational chart summarising the management mechanism of the NTPPR 2006–2010 is shown below:

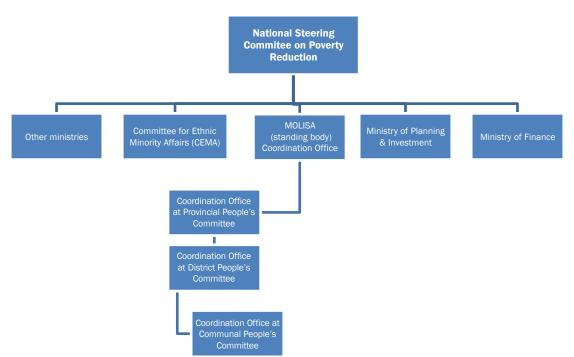


Figure 7: Management mechanism of the NTPPR 2006–2010

2. Period 2012-2015

For the NTP-SPR 2012–2015, a management committee was established instead of a national steering committee as seen in the previous plan. The director of this new management committee is the Minister of MOLISA, and the vice director is the Minister of the Committee for Ethnic Minorities. The National Office for Poverty Reduction was also set up to assist the Management Committee while implementing the programme. At the local level, there are provincial Steering Committees for Sustainable Poverty Reduction to implement Resolution 80³ and the programme in localities. Provincial DOLISA are standing bodies of provincial steering committees in localities.

In terms of the implementation process, MOLISA is the leading and managing organisation (and no longer a standing body) and it directs and collaborate with concerned ministries and branches, local People's Committees and municipalities. In addition, MOLISA leads and collaborates with the Ministry of Planning and Investment, the Ministry of Finance and other concerned ministries, to assess and approve integrated projects of the programme. At the local level, the provincial People's Committee is responsible for program implementation and budget allocation in accordance with policy targets.

Key Policies and Financing Mechanisms

1. Period 2006–2010

During this period there were many policies, projects and activities in the NTPPR 2006–2010 to promote production and livelihood activities to increase the poor's income; to improve the poor's access to infrastructure and social services; and to build capacity and raise awareness of poverty reduction (MDRI, 2013). More specifically, there were many specific projects in the following three groups:

- Policies and/or projects relating to conditions that enable better living standards for the poor, such as access to preferential credit; production land support for poor ethnic minorities; agricultureforestry-fishery extension and production support; building important infrastructure in extremely poor areas; and job training.
- Policies to help the poor access social services such as healthcare, education, drinking water, or legal support.
- Other projects relating to capacity building and awareness-raising.

Regarding the financing mechanism, the total amount for NTPPR 2006–2010 was about VND43,488 billion. More specifically, direct funding amounted to about VND3,456 billion and indirect funding (e.g., reduced tax burdens) came up to about VND40,032 billion. Proportionally, 59.79% of the funding came from lines of credit, 28.68% from the central budget; 5.66% from community contributions; 5.2% from local budgets; and 0.68% from foreign contributions.

2. Period 2012–2015

The NTP-SPR 2012–2015 has four sub-projects with specific financing mechanisms, as outlined in Table 3 below:

Sub-Project	Total Funding	Source of Funding	% breakdown
Infrastructure investment for the	VND11,080 billion	Central budget: VND8,180 billion	74%
poor districts and extreme poor coastal communes		Local budgets: VND2,000 billion	18%
		Other sources: VND900 billion	8%
Infrastructure investment for	VND12,392 billion	Central budget: VND9,792 billion	79%
poor communes in boundary areas and safety zone areas		Local budgets: VND1,700 billion	14%
		Other sources: VND900 billion	7%

³ Dated 19 May, 2011 on directions of sustainable poverty reduction in 2011-2020 period

Sub-Project	Total Funding	Source of Funding	% breakdown
Duplicating successful poverty	VND2,850 billion	Central budget: VND2,000 billion	70%
reduction models to other poor areas		Local budgets: VND250 billion	9%
		Other sources: VND600 billion	21%
Improving capability of poverty-	VND1,187 billion	Central budget: VND537 billion	45%
related staff		Local budgets: VND50 billion	4%
		Other sources: VND600 billion	51%
TOTAL FUNDING	VND27,509 billion	Central Budget: VND20,509	75%
		Local budgets: VND4,000	15%
		Other sources: VND3,000	10%

Table 3: Funding and its sources for four sub-projects under the NTP-SPR 2012-2015

In general, the NTP-SPR 2012–2015 introduced new governance mechanisms to create more participation among citizens. For instance, there are steering committees in localities to ensure appropriate program implementation and a clearer and more decentralized mechanism to allow citizen participation.

Poverty reduction is considered as a "national duty" rather than a part of development. Consequently, poverty reduction is also often labelled as "someone else's responsibility" among government officials, and there is a lack of motivation to facilitate the process.

Nevertheless, from 2005 to 2015 Viet Nam has seen significant achievements in poverty alleviation, mainly due to economic growth and consistent poverty reduction policy. However, there are some shortcomings relating to policy implementation of the NTPPR 2006–2010 that also apply to the NTP-SPR 2012–2015:

- Policies were often top-down and lacked community participation.
- Policies on poverty reduction overlapped: policies were often proposed and implemented by different ministries and branches of government without appropriate coordination.
- Inadequate differentiation. Applying one norm to support all types of poor households regardless to regional differences was inappropriate.
- Some policies simply gave money to the poor, which could hamper creativity and the autonomy of localities in dealing with poverty. Also, as the majority of poverty reduction policies included vocational training, a single citizen could benefit from many policies. That led to difficulty in control and monitoring.

Monitoring and Reporting Mechanisms

In general, multi-scale monitoring and reporting mechanisms would need to have local institutions that report to agencies at higher levels. The architecture of poverty monitoring and reporting follows this logic, but changed from the first to the second period (2006–2010 and 2012–2015).

In the period 2006–2010, the People's Committees handled monitoring the implementation of the NTPPR 2006–2010 at local levels. At the highest level, the Committee on Social Issues in the National Assembly was responsible for assessing local reports and preparing a final report to members of the National Assembly. This report included results and shortcomings in implementing NTPPR 2006–2010 as well as suggestions for policy implementation to the National Assembly, the government and concerned ministries.

For NTP-SPR 2012–2015, agencies working with the DOLISA at the local level report on implementation and local steering committees monitor implementation. These reports are sent to the National Office on Poverty Reduction before the Program Management makes a final report to members of the National Assembly.

Selected SDG Sub-Goal and Its Relevance for Viet Nam

Out of the 41 sub-goal statements published in the first part of the ENVforum research series, *Sustainable Development Goals and Indicators for a Small Planet, Part I: Methodology and Goal Framework* (Pintér et al. 2013), sub-goal 1.1 "Intra-and intergenerational social equity for all groups (e.g., women, youth, elderly, indigenous, minorities) is improved" (see earlier Table 1) is relevant to the direction of inclusive growth of Viet Nam. In other words, economic growth should lead to poverty reduction, and the resulting prosperity should be shared among citizens of today and the future, not just among specific groups.

Sub-goal 1.1 specifically relates to the National Strategy for Sustainable Development of Vietnam in the period 2011–2020. One of the prioritised developmental directions is to facilitate poverty reduction towards sustainability by creating sustainable employment, advancing social justice and progress, and implementing social security policies. The National Strategy also aims at sustainable regional and local development to create more access to resources, better social services, and social welfare.

Sub-goal 1.1 also connects various poverty-related initiatives in Viet Nam, such as the National Strategy on gender equality, which states that gender equality must be ensured by 2020; the National Strategy on Education Development, which aims to ensure educational equality for everyone; as well as the National Strategy on Health Protection, which targets equal access to quality healthcare, with particular focus on the extreme poor, ethnic minorities, children under six years old, and individuals living in isolated, mountainous or remote areas.

In general, poverty reduction is a priority for Viet Nam and ensuring social equality is essential in its next development stage. While Viet Nam has gained significant achievements in monetary poverty reduction, sustaining and expanding these results must recognize the multi-dimensional nature of poverty, which as an important element includes, but not limited to income. While desirable in its own right, success in addressing income poverty without simultaneous progress in other poverty's areas can result in a gradual increase in inequality, as seen in continuing challenges with respect to equal access to education or healthcare. Poverty needs to be re-defined to include a broader spectrum of determinants of living standards and well-being, beyond simply household income. In short, the sub-goal of "intra-and intergenerational social equity for all groups is improved" would be best reached by adopting a multidimensional definition of poverty.

Addressing Multidimensional Poverty

In 2011, the government approved a Resolution on a direction for sustainable poverty reduction in the period of 2011–2020. The Resolution clearly states that the following points need to be met by 2020 (ILO, n.d.):

"a. The average income per capita of poor households will increase 3.5 times; the number of poor households will drop by 2% per year, and by 4% in poor districts and communes;

b. The poor's living conditions will markedly improve, first of all in health, education, culture, water and housing; the poor will have more and more convenient access to basic social services;

c. Socio-economic infrastructure facilities in poor districts and communes and extremely disadvantaged villages and hamlets will receive concentrated and synchronous investment according to new countryside standards, first of all essential infrastructure such as transport, electricity and daily-life water supply."

There are many problems that Viet Nam must overcome to reach the targets in 2020, such as reducing *inequality and chronic poverty* for the most vulnerable groups in remote and mountainous areas; as well as in *urban poverty; child poverty* or *income inequality*. The key to alleviating poverty sustainably is to identify clearly the nature of poverty. Indeed, the nature of poverty in Viet Nam can be said to have changed over time. In the past, poverty meant lack of food to secure a minimum level of nutrition. Later, poverty meant lack of income to meet minimum living standards. At the moment, Viet Nam uses a monetary poverty line as a basis and has adjusted its poverty line in accordance with each development stage.

As part of the move from income poverty to multidimensional poverty, there is a need to recognise different types of poverty, such as the permanently poor and the transitional poor. The former are those who have no capacity or opportunity to escape from poverty at all based on their own devices; the latter are those who lack certain skills or necessary information to escape from poverty.

Multidimensional poverty requires flexible, multidimensional policies. Minister of MOLISA Pham Hai Chuyen has indicated that switching from the lens of monetary poverty to multidimensional poverty must be emergent (Chi, 2014). This will help the government design more specific and efficient policies for sustainable poverty reduction. Informed by a multidimensional poverty index, supporting policies should be set up for particular poor groups and their impact closely monitored. In the past, one poverty policy was applied to all beneficiaries across the country, regardless of their specific characteristics or circumstances. On the one hand, such a one-dimensional method led to inadequate policy implementation; on the other hand, the poor were not motivated to do their own part for escaping from poverty because the state would give them enough food and money to survive. Consequently, many households competed to be classified as 'poor' to receive grants from the government.

Due to the weaknesses of undifferentiated poverty policies, it is vital to base the implementation of poverty-related SDGs in Viet Nam on a multidimensional poverty standard. This could lead to important changes in three interlinked areas: (i) measurement of multidimensional poverty; (ii) identification of objectives; and (iii) identification of beneficiaries.

1. Measurement of multidimensional poverty

Building a multidimensional poverty standard requires the collaboration of MOLISA and other relevant ministries and branches of government – such as the Ministry of Education and Training (MOET), Ministry of Health (MOH); Ministry of Construction (MOC); Ministry of Agriculture and Rural Development (MARD); Ministry of Transport (MOT); Ministry of Information and Communication (MIC); Department of Employment; Department of Social Protection; and the General Statistics Office (GSO). The poverty dimensions covered could be based on basic living needs defined in the 2013 Constitution, and include the right to legal residence (Article 22), gender equality (Article 26), property and enterprise (Article 32-33), social security (Article 34), employment (Article 35), and clean environment (Article 43). Resolution 15 NQ/TW⁴ and Resolution 76/2014/QH13⁵, and other existing laws such as laws on labour, employment and MDGs commitment, the Convention on the Rights of the Child (CRC), and the Convention on the Elimination of All Forms of Discrimination Against Women (CEDAW) could also be taken into account.

⁴ This resolution includes accelerating the implementation of the Government's resolution and the National Target Program on Hunger Eradication and Poverty Reduction, focusing on poverty reduction policies for poor districts; prioritising the poor of ethnic minority groups in poor districts, border communes, safety zone communes, especially disadvantaged communes, villages and hamlets, and coastal and island areas; narrowing the gaps in living standards and social welfares against the average level of the country; considering amendments and supplements to supportive policies for near-poor households to reduce poverty sustainably; striving to raise the per capita income of poor households to 3.5 folds higher than the figure of 2010 by 2020, reducing the poverty rate by 1.5% to 2% per year, and in districts and communes with high poverty rates, by 4% per year according to periodic poverty criteria (Vietnam Plus, 2013).

⁵ This resolution emphasises the transition from one-dimensional poverty to multidimensional poverty.

Consequently, the multidimensional poverty standard could be a non-income index with the following dimensions: healthcare; education; social insurance and security; living standards; and access to information. Indicators of each dimension could be identified based on after reviewing relevant legal documents of Viet Nam and taking into account the existing capacity of the statistical system (see Annex 1). The individual indicators in the index could be used either with equal weights or differential weighting, if the basis for it can be clearly established. Table 4 shows possible components of the index and illustrative relative weights:

Dimension	Indicators	Deprivation threshold	lllustrative relative weight
Education	Highest educational attainment of household members (aged 15-30)	At least one household member (aged 15–30) who does not attend school or does not have a high school diploma	10
	School attendance of household members (aged 5–15)	Any school-aged child (aged 5–15) that does not attend school	10
Healthcare	Access to healthcare service	Any sick household member who does not receive medical treatment	10
	Health insurance	At least one household member who does not hold a health insurance card	10
Living standard	Shelter	 Whether the household resides in 1. Semi-permanent or temporary housing; or 2. Housing per capita below 8m² 	8
	Clean water	The household's access to safe drinking water	6
	Sanitation	Whether the household has sanitation facility	6
Social Insurance and Security	Social insurance	At least one working household member who does not have social insurance	10
	Social security	At least one household member who is a beneficiary of social protection	10
Access to information	Access to telecommunication service	Whether any household member uses a mobile phone or accesses the Internet	10
	Assets to access telecommunication service	Whether the household has any of following items: TV, radio, computer, etc.	10

Table 4: Determinants of the multidimensional poverty standard

The total score for deprivation, calculated by adding up the relative weights assigned to the relevant indicator(s), will indicate whether the household faces multidimensional poverty, as outlined in the table below:

Categorisation	Deprivation Score, "x."
"severely multidimensionally poor"	x>50
"multidimensionally poor"	30 <x<50< td=""></x<50<>
"near multidimensionally poor"	20 <x<30< td=""></x<30<>

Table 5: Illustrative calculation of the deprivation score

Note that, based on these dimensions and indicators, statistics agencies at all levels could be mandated to measure and make periodic and independent reports on multidimensional poverty.

Changing the measurement of poverty from a monetary index to a multidimensional one could be an important improvement in the targeting and effectiveness of poverty reduction programs. Besides providing an aggregate poverty score, individual components of the index would identify the dimensions of poverty that are consistently lacking, as shown by consistent longitudinal data. Prioritization of responses tailored to areas with weaker performance could not only result not only in more effective policy, but also more efficient allocation of resources. For instance, according to income poverty measurements people can have enough money, but the multidimensional index may show that they have inadequate access to social services such as education or healthcare. A multidimensional poverty measurement could re-define the poor and poor households. In the future, multidimensional poverty (or a non-income index) and income poverty could be applied simultaneously to measure poverty — leading to a better targeted, more effective and more sustainable poverty reduction process in Viet Nam.

2. Beneficiary Identification

In the past, the target groups of poverty reduction programs were typically poor households or communes that had an income below some prescribed level. MOLISA could issue guidance based on the multidimensional and income criteria in the definition of poverty, with localities identifying poor households based on these more fine-tuned categories. Provinces or cities could be allowed to adjust their poverty criteria depending on particular local characteristics, which would be periodically reviewed and updated.

3. Needs Identification

Eligible beneficiaries would be identified with the budgets and policies at the central or local government level in mind. Not all poor households in the 'income-poor' list should be beneficiaries of poverty reduction activities if the index shows they are well covered by social services in all other categories of multidimensional poverty. The type of policy support that beneficiaries receive from the government should depend on which dimension is lacking. Priorities and policies in different regions could vary as long as the data on the poverty of households is reliable. Policies should be conditional, to avoid unsustainable dependency on social assistance and the development of 'learned helplessness'.

Possible Implementation Mechanisms

Viet Nam could reduce social inequality and progress in poverty reduction by implementing policies based on the multidimensional poverty standard. The examples of implementation policy options are suggested below.

First, classification of policy objectives and beneficiaries must be based on two categories: monetary and multidimensional poverty indicators. While addressing monetary poverty will require direct supporting policies, to address multidimensional poverty, indirect supporting policies would be needed.

Direct policies are still crucial, but responsibility for their implementations should be decentralised to the local level, where familiarity with actual needs and conditions is the highest. In addition, preferential policies could be implemented that favour certain social groups. Moreover, government officials should take the effort to listen to individual voices and feedback. Grassroots democratisation should be broadened in every stage of the policymaking process. In order to avoid abuses of the system, decentralization should be accompanied by strict accountability and oversight and full transparency.

The move towards indirect policies based on deprivation as captured in the multidimensional poverty index ought to be gradual. There were many programs to keep the poor or poor households alive at minimum living standard by giving them money or food. The adoption of a multidimensional poverty standard would help point out the particular dimension in which each region is lagging and allow the government to invest accordingly in helping the poor indirectly to escape from poverty. For example, when a commune has a low score in education and healthcare, the government could invest in these areas, and focus on access to education or healthcare services, instead of providing direct financial assistance. Indirect policies could focus on capability improvement, e.g., by providing the poor vocational training.

Second, periodic figures on multidimensional poverty could be published centrally by the General Statistics Office. After categorising the poor, policies could be more precise and clear, with sound budget allocation and varying levels of support. Policies on poverty reduction should have less overlap, by targeting particular groups of the poor, such as severe multidimensional poor, dimensional poor and near multidimensional poor. However, identification of target groups could be more flexible if combined with income poverty. For example, policies could focus on the multidimensional poor but not the income-poor, or concentrate on those who are simultaneously multidimensional poor and income-poor.

Third, with multidimensional poverty, local authorities could keep better score of what types of poverty exist in different localities. With this, the authorities must raise awareness of the poor about their situation and how to escape from poverty. If the poor do not realise why they are poor, it is more difficult to have the motivation and means to escape from poverty, and social inequality is unlikely to be reduced. Local authorities need to contribute to their motivation to escape from multidimensional poverty by implementing policy incentives. In such cases, it is often better to focus on strengthening the means of living, rather than providing money.

Fourth, it is necessary to integrate multidimensional poverty into the monitoring process of poverty reduction and in the assessment of impacts of programmes at the national and local levels. A poverty monitoring system could be established at the local level based on the multidimensional poverty index, with the participation of representatives of the poor. There should be representatives of particular poor groups such as the 'education poor' or 'infrastructure poor'. Their opinions on the effectiveness of supporting policies should be collected and sent to the Steering Committee at the local level, or sent directly to the Management Committee at the central level. This feedback needs to be made public.

Fifth, a multidimensional poverty standard will enable policymakers to integrate poverty reduction programmes into other development strategies. For example, after identifying that a region or a province matches criteria of a particular poverty dimension, such as education, policymakers could better focus on an education development strategy for the region or province. A budget should be allocated to this aspect, and education agencies at the local level should collaborate with local Steering Committees. In this way, the number of poverty-related programmes could be reduced by streamlining resources to poverty dimensions that need the most support.

3: GOVERNANCE ARCHITECTURE AND SDG IMPLEMENTATION OPTIONS FOR AGRICULTURE

This chapter will explore Viet Nam's efforts in sustainable agricultural production and improving agricultural productivity. Following an analysis of the state of food security, as well as the environmental sustainability and productivity of the agricultural sector, the chapter identifies the lead institutions involved in ensuring national food security and sustainable development in the agricultural sector. This is followed by a review of key policy instruments, financing mechanisms, and indicators for monitoring sustainable farming development and national food security.

The chapter takes a detailed look at the Viet Nam Good Agriculture Practices (VietGAP) framework that governs the use of pesticides and fertilisers to balance the need for increased productivity and environmental sustainability. It then looks at rice production as a case study of what Viet Nam has done and could do under the SDGs to increase productivity and environmental sustainability. The chapter concludes with an overview of possible SDG implementation mechanisms with regard to rice production, which accounts for a large part of Viet Nam's agricultural output, as well as a proposal for a new, more sustainability-oriented food security monitoring system.

Relevance, Current Status and Trends

Although Viet Nam has placed considerable emphasis on industrialisation, agriculture remains an important component of the economy. Three areas where Viet Nam has shown significant improvement are food security, land management and sustainable farming.

In the 25 years since the *Doi Moi* reforms, Viet Nam has moved from a situation of national food deficit — with a relatively widespread incidence of hunger — to a very large food surplus with only modest pockets of hunger (World Bank, 2012; FAO, 2014; UNDP 2012).

Food security and nutrition status core indicators					
Food consumption	Health status	Nutritional status			
Calorie supply per capita (2012) 2,850* kcal/person/day	Life expectancy at birth (2012) 75.4 years	Proportion of children under-5 who are underweight (2008): 20%			
Cereals, roots, tubers as % of DES** (2007-2009) 62 %	Under-5 mortality rate (2011) 21.7/1000	Percentage of adults with body mass index BMI***< 18.5 (2010): 26.5 %			
Percentage of population undernourished (2012) 9.01%	(*) Minimum dietary energy requirement: 1,810 kcal/person/day (**) Dietary Energy Supply (***) Body Mass Index				

Figure 8: The state of food security in Viet Nam

Sources: World Bank (2012); FAO (2014); UNDP (2012)

However, many families face the challenge of high food prices, with an average of 35% of household expenditures spent on food in 2013 (USDA, 2014), compared to the average of 22.8% in other studied countries in the Asia-Pacific. On the other hand, access to adequate nutrition has improved over time, with a reduction in the prevalence of undernourishment from 21.4% in 2004 to 12.9% in 2014 (FAO, 2014).

Viet Nam's agricultural growth has been primarily based on the extensive use of natural resources and, in some cases, intensive use of fertilisers, chemicals and growth promoters. Some of this growth has come at the expense of the environment, resulting in the depletion of natural resources or increased levels of pollution (MARD, 2012). Examples include water and soil pollution in the lowlands, in coastal mangrove systems, and in groundwater sources in the Central Highlands, with depletion of near-shore fisheries and threats to plant and animal biodiversity as well as soil erosion in upland areas (MARD, 2012). Misuse of agricultural inputs, limitations in water resources management, and limited utilisation of agricultural waste products have all contributed to localised pollution as well as greenhouse gas (GHG) emissions (MARD, 2012). Rural industries also have an uneven record concerning environmental management, with growing concerns about their contribution to groundwater and surface pollution. These developments not only have adverse impacts on human health but, in some cases, threaten to reduce Viet Nam's access to international markets for certain products due to consumer and regulatory environmental concerns (MARD, 2012).

In terms of land management, Viet Nam has experienced significant improvement in agricultural yields over the past few decades through land reform. However, there is still work to be done, with rigidity in policies such as short tenure periods (20 years) for the production of annual crops. A ceiling of 2–3 hectares for household land use also impedes further improvements in agricultural productivity (World Bank, 2011). Unclear property rights pose a challenge to fisheries, which are commonly owned, with limited incentives for eco-efficient management to prevent overfishing. However, stakeholders in the fisheries sector responded through successfully implemented co-management schemes (World Bank, 2011).

Environmental sustainability in food production could also prove to be a significant challenge in the future. With increased demand for land in agriculture, there has been extensive deforestation, notably in Dak Lak Province, where land degradation has contributed to the deterioration of water quality and the destruction of wildlife habitats (World Bank, 2011).

Lead Institutions and Their Roles

To achieve sustainable development, the Minister heading the Ministry of Agriculture and Rural Development (MARD) has requested line-departments and other relevant bodies to develop their restructuring strategies and action plans with sustainable development as a required objective. MARD had issued a restructuring plan for all sub-sectors (i.e., crop production, forestry, aquaculture, livestock production, irrigation and agro-processing) in the third quarter of 2014. Those sub-sectors' restructuring plan paid strong attention to incorporating sustainable development issues in their goals and detailed actions to achieve the goals in the period of 2015–2020.

The action plans provide relevant information for MARD to allocate budgets during the period. The Department of Finance will monitor and evaluate budget utilisation while the Department of Science, Technology and Environment will handle evaluating the quality of studies or research. Finally, the Department of Planning, with reports by all line-departments, will monitor and evaluate the output and outcome of the activities given in the action plan.

To achieve the national food security target, the Prime Minister assigned MARD the coordination of the Ministry of Natural Resources and Environment (MONRE) and provincial-level People's Committees in detailed planning of rice production.

In accordance with his Decision in 2013, the Minister of MARD approved an action plan "to restructure the agriculture sector, increasing added value and sustainable development," in which all sub-units within MARD have been assigned different tasks. The various sub-units have to monitor and report annually on their assigned tasks to the standing office of the Steering Committee of Sustainable Development at MARD. Besides the annual report, these institutions will have to prepare other reports to the Minister and Steering Committee of Sustainable Development, such as regular monthly meeting reports as well as programme and project schedule reports. The Steering Committee of Sustainable Development will synthesise these reports for the Minister of MARD and the government overall.

At the local level, the People's Committees at provincial and district levels are tasked to direct, supervise and enforce the implementation plan for sustainable development of the country; and to annually report outcomes to the Department of Planning and Investment. The Department in turn has to monitor, inspect and summarise the implementation of the Action Plan, reporting the results of the implementation to the Provincial People's Committee and the National Council.

Key Policies and Financing Mechanisms

Key Policies

Key targets for agricultural policymaking are to (1) ensure sustainable agricultural development and (2) promote national food security.

1. Policy instruments for sustainable agricultural development

- A. Sustainable Development Strategy for 2011–2020⁶, which stipulates:
 - i. Agricultural development must go hand in hand with rural development;
 - ii. Agricultural and rural development should pursue the goal of improving the livelihood of agricultural workers and the rural population;
 - iii. Agricultural and rural development is associated with urbanisation and industrialisation rural areas must regain an important position in modern society.
- B. Socio-Economic Development Strategy for 2011–2020⁷, which highlights targets such as:
 - i. Number of people working in agriculture to account for about 30–35% of society's labour force;
 - ii. The contribution of the agriculture, forestry and aquaculture sectors to account for about 15% of GDP; and
 - iii. Communes that meet new rural standards to reach about 50%.
- C. Master Plan of Production Development of Agriculture to 2020 and a vision towards 2030⁸:
 - i. To prepare a comprehensive agricultural development plan towards a modern, efficient, sustainable agriculture with large-scale commodity production;
 - ii. To develop a new rural with prosperous economy, harmonious culture, clean environment; infrastructure and services associated with rural and urban areas;
 - iii. To narrow the income gap between rural and urban areas;

Despite the policy measures noted, the agriculture sector still faces growing domestic competition for natural resources utilisation (e.g., from urbanisation and industrialisation). Rising costs of resources in turn affect the competitiveness of Viet Nam's agricultural products. To address this issue, Viet Nam needs to change its development strategy by moving away from competitiveness rooted only in low costs and improving quality, standards compliance and reliability.

⁶ Approved by Prime Minister Nguyen Tan Dung on April 12, 2012 in Decision No. 432/QD-TTg

⁷ Approved by the 13th National Assembly on November 8, 2011 in Resolution 10/2011/QH13

⁸ Approved by the Prime Minister on February 2, 2012 in Decision No. 124/QD-TTg

In order to do so, MARD proposed the Restructuring Plan of the agriculture sector, approved by the Prime Minister in 2013 as the Agricultural Restructuring Plan (ARP)⁹. Its six core principles are the following (MARD, 2012):

- 1. Agriculture and rural development will follow the conceptual framework of sustainable development.
- 2. Viet Nam's agriculture will develop "market-driven" orientation through rural development will continue to be socially guided.
- 3. The government's roles will gradually shift from the primary provider to the facilitator of investments and services undertaken by the private sector.
- 4. The government will broadly apply the concept of partnership and co-management with both the private sector and community organisations.
- 5. All actors of society, at central and local levels, will have the right to participate in the restructuring process.

At a broader level, "green economy" and "green agriculture" are the foci of a new policy towards sustainable development in Viet Nam. The National Action Plan on Green Growth for the period of 2014–2020 was approved by the Prime Minister (Prime Minister decision No.1393/QD-TTG). Amongst other ministries, MARD has been assigned a significant role by taking the lead and coordinating related agencies in implementing key activities outlined in the National Plan for Green Growth (see Box 1 for details).

Box 1: Eight Activities led by MARD in the National Action Plan on Green Growth (2014-2020)

- 1. Apply the techniques of organic farming and improve management to reduce greenhouse gas emissions;
- 2. Re-use and recycle by-products and agricultural waste;
- 3. Research and application of nutrient-rich foods in the livestock industry to increase productivity, reduce emissions, increase product quality and economic efficiency;
- 4. Technological innovation in fisheries and aquaculture;
- 5. Improve energy efficiency and reduce pollution from craft villages and other rural non-farm activities;
- 6. Review and re-plan the development plans of agriculture, forestry and fisheries to meet the perspective of sustainable development; to build a green growth policy framework and action plan for the sector;
- 7. Efficiently use water resources; and
- 8. Improve and develop irrigation system in a sustainable way.

(Source: Prime Minister decision No.1393/QD-TTG)

⁹ Approved by the Prime Minister on June 10, 2013 in Decision No. 899/QD-TTg

2. Policy instruments for national food security

In 2012, the Prime Minister set ensuring food security as one of the main objectives of sustainable agricultural development. By setting aside 3.8 million hectares of rice land for protection, the policy provides the adequate supply of and access to food and nutritional requirements (The Prime Minister of Government, 2012a).

In the same year, a Decree was issued on rice land use and management, stating that "land for rice cultivation must be strictly protected in the planning period and land use plans may only be adjusted for reasons concerning national defence, security, national interests, public interests and to be examined by governmental agencies" (The Government, 2012). The Decree increased the incentive of farmers in rice production with an annual government subsidy for organisations, households, and individuals that grow rice of VND500,000 per hectare of wet-rice farmland, and VND100,000 per hectare for other types of rice, excluding terraced rice fields.¹⁰

Since 2010, the Ministry of Finance (MOF), MARD and provincial People's Committees determine production costs and the price of rice each season to ensure 30% profit for farmers in the provinces (Prime Minister, 2010). When market prices of rice fall below the given price, enterprises can use a government rice price stabilisation fund to purchase rice at a given price for temporary storage, thus boosting the rice price in the market (Food and Fertilizer Technology Center, 2014). The government also provides a 100% subsidy to cover the cost of interest on loans, to purchase rice for temporary storage for three months.

The current direct food support policy is defined in Resolution No. 30a from 2008, which regulates that poor households involved in afforestation and forest protection will receive 15kg of rice per capita per month during periods where they are unable to secure staple food (The Government, 2008b). In addition, poor households that settle in the national border areas will be granted 15 kg of rice per person per month until they can be self-sufficient in food. The government also supports provinces experiencing difficulties with food, during the time close to the harvest seasons as well as provinces suffering from natural disasters.

Financing Mechanisms

Funding for sustainable development in Viet Nam is mainly focused on environmental protection. State budget expenditures targeting environmental protection are set at 1% of the total, which was about VND6 trillion in 2010, thrice that of 2004.

Funding from Official Development Assistance (ODA) from 2000–2009 was about USD3.2 billion (Government of Vietnam, 2012). Financing is also largely done through programmes or projects, such as the "Vietnam Clean Production and Energy Efficiency Project" managed by Ministry of Industry and Trade. The project supports enterprises and small businesses to conduct clean production through vocational training, enterprise management enhancement, and assistance in creating investment plans, amongst other forms of financial and technical support. Sectors that can receive this support include industries in agro-forestry and fishery processing; industrial goods; and chemicals for rural and agriculture sectors.

In 2009, the Prime Minister approved a development programme for agricultural crops, forestry, livestock breeding and fisheries by 2020 (Decision No.2194/QD–TTg), which includes the extension of credit through state-owned commercial banks (Decision No.2194/QD–TTg).

¹⁰ By the Decree No.42/2012/NDCP, the government subsidises 70% of fertiliser and pesticide costs, when over 70% of rice crops are lost; or 50% when rice farmers suffer damage to 30–70% of their crops. The government will also pay 70% of expenses for reclamation of land for wet rice cultivation. In reclaimed areas, rice farmers will receive rice seeds free of charge and enjoy 70% of seed costs subsidised for the first season.

In 2012, MARD approved the strategy for the development of science and technology in agriculture and rural development for the period 2013–2020. The strategy sets targets for science and technology achievements to contribute 40% to the added value in agriculture in 2015 and 50% in 2020 (Tran, 2014). Between 2008 and 2013, the total budget for research and technology transfer were VND3,930.40 billion, which resulted in the adoption of 162 advanced cultivation techniques, and more than 4,380 scientific research projects and pilot production trials. This included the establishment of hi-tech agriculture parks in areas such as the Cu Chi District, Can Gio District, and Binh Chanh District. The objective is for these parks to apply new technologies and introduce new plant species, and ultimately to transfer such technologies to farmers or agriculture enterprises. The Cu Chi Park has been especially successful, with the revenue earned by 14 enterprises operating in the park totalling VND980 billion in 2013, and a 20% increase in production yield of farmers through the use of vegetable seeds developed in the park (VNS, 2014).

The government has also issued policies to encourage investment by enterprises in the agricultural and rural sector. The Prime Minister's Decree No. 210/2013/NĐ-CP, dated 19 December 2013, supports 70% of the budget for research to create new technologies; 30% of the budget to implement pilot production applying new technology. Compared with previous policy, this latest Decree provides more investment assistance from the state for processing and technology.

At the national level, the enforcement authorities for this Decree are the Ministry of Planning and Investment, Ministry of Finance and Ministry of Agriculture and Rural Development. At the local level, provincial People's Committees handle the budget, enact specific policies to encourage investment in priority areas, approve prioritised projects, and grant subsidies in the prescribed areas. Interestingly, policies promoting investment in this Decree are based on enterprise size (micro, small or medium) and capacity.

International organisations also contributed to the development of sustainable technologies in the agriculture sector. One such successful project is the "Biogas Program for the Animal Husbandry Sector of Vietnam", that was implemented by the Livestock Production Department in cooperation with Netherlands Development Organisation (SNV). The project adequately developed biogas technology in Viet Nam, which provided farmers with job creation and cleaner and cheaper energy sources. It also helped reduce environment impact through waste management, GHG reduction and clean energy utilisation. By the end of 2012, the project supported the construction of over 125,000 biogas plants, provided training for 953 provincial and district technicians, supported 1,505 biogas mason teams, and organised 140,000 promotion workshops and training for biogas users (SNV, n.d.). In terms of environmental impact, the program was able to reduce more than 150,000 tons of CO_2 from 2010 to 2011, and averaged an annual reduction of 350,000 tons of CO_2 emissions since its inception (Biogas Project, n.d.).

Monitoring and Reporting Mechanisms

The monitoring system operated by MARD is shown on Figure 9.

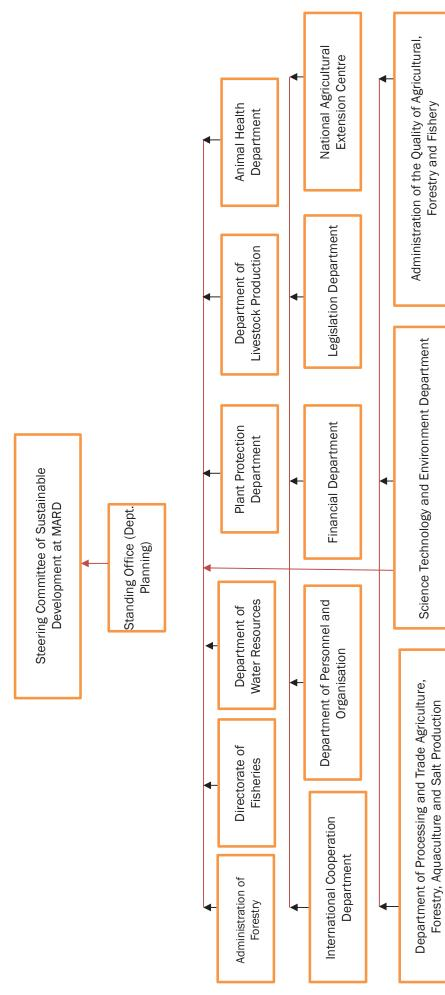


Figure 9: Monitoring and reporting system in MARD

The monitoring system is based on agriculture-related sustainable development indicators approved by the Prime Minister (Table 6). Ministries, including MARD, will develop policies and programmes to achieve progress based on the indicators relevant to their mandate.

General targets	Social targets
 Green GDP Human Development Index (HDI) Environmental Sustainability Index (ESI) 	 Poverty rate Unemployment rate Rate of trained labour of the economy Gini coefficient Sex ratio at birth Number of students per 10,000 people Number of Internet subscribers per 100 people Ratio of people participating in social insurance, health insurance, and unemployment insurance Number of deaths due to traffic accidents per 100,000 people Rate of communes recognized to meet norms of new rural areas
Economic targets	Targets of natural resources and environment
 Incremental Capital Output Ratio (ICOR) Labour productivity Contribution ratio of Total Factor Productivity Energy consumption reduction ratio per unit of GDP Ratio of recycled energy in the energy consumption structure Consumer Price Index (CPI) Current account Budget overspending Government's debt Foreign debt 	 Forest coverage Rate of protected land, maintenance of biodiversity Area of degraded land Reduction rate of underground and surface water Rate of days with high concentration of toxic substances in the air exceeding the permitted standard Rate of urban areas, industrial parks, processing zones and industrial clusters having solid waste treatment and waste water meeting environmental standards Rate of solid wastes collected treated up to environmental standards or relevant technical standards

Table 6: MARD's indicators for sustainable development (Source: The Prime Minister of Government, 2012a)

Selected SDG Sub-Goal and Its Relevance for Viet Nam

Small Planet Goal 7, "sustainable agriculture, food security and universal nutrition are achieved" is relevant to Viet Nam's experience in implementing sustainable agriculture. Of particular relevance is Small Planet's sub-goal 7.2: "Productivity is increased via accelerated conversion to sustainable agriculture, forestry and fisheries." (Pinter et al. 2013).

In the last three decades, Viet Nam's agricultural productivity has grown primarily by extensive natural resource utilisation and application of intensive inputs. While contributing significantly to economic and income growth, however, agricultural development is also responsible for the some of the degradation of ecosystems and human health. It could also threaten to reduce Viet Nam's international market access for certain products due to the consumer or environmental regulatory concerns (MARD, 2012).

Viet Nam Good Agriculture Practices (VietGAP) in agriculture, forestry and fisheries has been developed as a solution to this problem, providing an official certification process for sustainable agricultural practices, including the prevention or reduction of environmental and health-related hazards in production, harvesting and post-harvest handling of produce (Nicetic *et al.*, 2010). VietGAP was developed from GlobalGAP¹¹, with slight adjustments in the requirements of worker and environmental protection but overall strict adherence to issues that directly relate to food safety, such as control of pesticide and fertiliser use or microbiological contamination.

In detail, VietGAP sets and certifies standards for (MARD, 2008):

- site assessment and selection;
- planting material;
- soil and substrate management;
- fertilisers and soil additives;
- water and irrigation;
- crop protection and use of chemicals;
- harvesting and post-harvest handling;
- waste management and treatment;
- worker health and welfare;
- record keeping, traceability and recall.

From 2008, MARD issued a series of Ministerial Decisions on good practices standards (i.e., VietGAP standards) in agriculture and fisheries production, covering a broad spectrum of agricultural production systems from fruit and vegetables to aquaculture and hog farming.

The strategy of empowering sustainability of agricultural production via the introduction of standards (i.e., VietGAP) was formalised in January 2012 (The Prime Minister of Government, 2012). The Decision provides policies that support the application of good agricultural practices for agriculture, silviculture and aquaculture for domestic consumption and export. To implement the Prime Minister's decision, MARD issued a list of supported agricultural and aquaculture products, which include the following taken from Circular No. 53/2012/TT-BNNPTNT:

- crops: vegetables, fruits, tea, coffee, pepper, rice;
- livestock: swine, poultry, dairy cows, bees; and
- aquaculture: pangasius, giant tiger prawns, white-leg shrimps, tilapias.

The application of VietGAP is also outlined as a goal in the Master Plan for Agricultural Production Development through 2020, with a vision towards 2030 (The Prime Minister of Government, 2012) (Minister Decision No. 124/QD-TTg, 2012).

VietGAP standards and certification schemes provide a suitable framework for a transition towards more sustainable production. VietGAP's products in some cases (e.g., fruit, aquaculture products, etc.) fetch a higher price when sold to supermarkets, high-quality food chains or the export market. They help sustain farming and ensure the transformation towards more sustainable agro-food systems.

Sustainability of Rice Production

The annual growth rate of rice production in Viet Nam has been about 2% since 2000. Consistent production growth and improvement in milling technology have allowed the country's rice export to grow at about 7% annually. The export value of rice increased rapidly, from USD1 billion in 1999 to USD2.95 billion in 2013. The rise of rice sector productivity is directly linked to the sharp increase in rice yield. Viet Nam's rice production trends in terms of area, yields and productivity are shown on Figure 10.

¹¹ GlobalGAP is the most widely used good agricultural practices standard and certification scheme with 89 accredited certification bodies implemented in 80 countries worldwide. GlobalGAP is governed by retailers and producers (Garbutt & Coetzer, 2005).

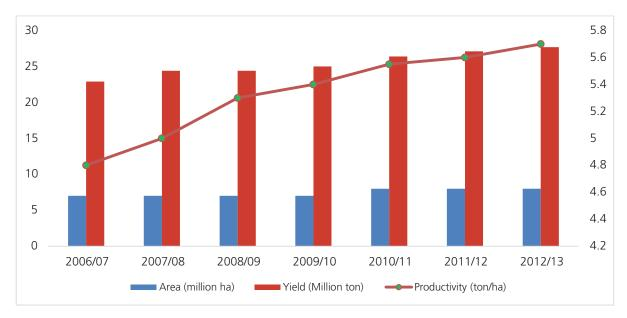


Figure 10: Viet Nam rice production Source: MARD (2013)

Though farmers' land rights have been significantly extended since *Doi Moi*, farmers still do not have full freedoms in crop choice, as there is a strict policy of maintaining a certain proportion of agricultural land for rice cultivation. In 2009, the total rice land area in Viet Nam was 4.09 million hectares (NIAPP, 2010). In the face of pressure to convert rice land for other agricultural and non-agricultural uses, the government plans to keep rice land at 3.8 million hectares (40% of total land area) in 2020 to ensure 41–43 million tons of paddy production per year (The Government, 2009).

Viet Nam's National Food Security Strategy has shown that: "Rice land is the source [sic] which is not replaced, reproduced and expanded. It is an important factor for production development. Efficient land use and stabilisation of current rice land can ensure national food security." To affirm the role of rice land, the government has issued Decree No. 42/2012/ND-CP (2012) on the management and use of rice land. Article 4 of this Decree states that "land for rice cultivation must be strictly protected in the planning period, land use plan; only adjusted for national defence, security, national interests, public interests and examined by governmental agencies." (Thang, 2014)

The Ministry of Natural Resources and Environment (MONRE) takes on primary responsibility and coordinates with MARD – alongside concerned ministries like the Ministry of Trade and Industry (MOIT), Ministry of Construction, and the Ministry of Transport – pinpointing land use demands, including the requirements for land converted from rice land.

Provincial-level People's Committees approve rice land planning, which enables them to determine the rice land acreages that should be in their respective localities. They also produce maps on rice land use by communes and households.

MARD takes the prime responsibility for, and coordinates with concerned ministries and branches and provincial-level People's Committees in directing investors to implement investment projects to construct rice storehouses, to ensure a total amount of 4 million tons of rice.¹² This effort will be supplemented by a system coordinated by MARD with provincial-level People's Committees in building databases on national food security, forecasting food output of the whole country and warning of adverse weather conditions affecting food security (The Government, 2009).

Viet Nam's rice production seems to face considerable challenges in meeting the current and future aspirations of producers (i.e., for a higher standard of living) and the preferences of consumers (i.e., for safer, higher quality food).

¹² As set out by Government's Resolution No. 48/NQ-CP of September 23, 2009.

The challenges to rice production to meet the aspirations of producers is illustrated by the fact that rice growing in Viet Nam is characterised by small-scale production, as shown in Figure 11. Unequal distribution of land is evident, as the Mekong Delta accounts for 89% of national rice growers with more than 2 hectares of land when it accounts for only 16% of the total number of rice producers in Viet Nam.

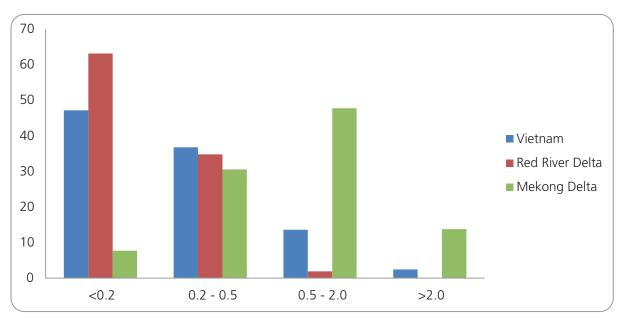


Figure 11: Proportion of paddy growers by land use size (hectares) (Source: World Bank, 2011)

Recent survey results shown in Table 7 explain why the scale of production is important. The table summarises the aggregate and distinct sources of household incomes. The survey results show that farmers with very small land holdings make extremely little money from rice and are heavily dependent upon non-crop and non-farm income. Even medium-scale growers are predominantly dependent upon income from non-rice sources. Only the larger rice farmers can earn a reasonably good livelihood from rice production and sales although they too derive one-third of the household income from non-rice sources. To put these per capita rice income figures in perspective, the new, official rural poverty line is VND400,000 per capita per month. In our survey, growers with less than two hectares were earning far less than this from rice, although these "rice farmers" were earning above this amount from off- or non-farm employment. (Nguyen, 2014)

Farm size		Total Income Per Capita	Rice Income Per Capita	Other Crop Income Per Capita	Animal and Aquatic Income Per Capita	Off/Non- Farm Income Per Capita
<1 ha	Mean %	849 100	151 18	84 10	82 10	533 63
1- 2 ha	Mean %	1,165 100	284 24	72 6	359 31	449 39
2.01-3 ha	Mean %	1,901 100	658 35	26 1	728 38	490 26
>3 ha	Mean %	1,933 100	1,296 67	10 0	88 5	540 28
Total	Mean %	1,312 100	535 41	56 4	209 16	512 39

Table 7: Farmer Incomes from Different Sources

Unit: VND/Month/Person (thousands) Source: World Bank, 2011 At a policy level, however, the "value" of rice exports also should take into account other factors: (i) unmeasured costs, including the depreciated value of dedicated water resources infrastructure and the systems for irrigation management; (ii) broader social costs, especially adverse environmental impacts associated with high levels of agro-chemical and fertiliser use (and run-off)¹³; and (iii) the opportunity costs of the land, labour, water and other resources devoted to producing surplus rice as opposed to producing other exportable or import-substitutable commodities (Dao & Sautier, 2013). When these factors are taken into account, it is evident that generating ever-increasing levels of rice output and expansion of rice exports for "food security" purposes is not necessarily good for the welfare and sustainable growth of Viet Nam.

Nevertheless, rice output has grown on the basis of the intensification of production. Farmers believe "more is better", applying excessive volumes of seed, fertiliser, agro-chemicals and water (Trudel, 2012).¹⁴ Farmer surveys and extension worker observations have found that large numbers of farmers doesn't apply recommended practices. Excessive input use has contributed to added costs, deteriorating health (from pesticide spraying and storage, for example), and growing levels of non-point source pollution (characterised by far-reaching transport and multiple sources of the pollutant) through the run-off of fertilisers and chemicals into surface water.

Over the past decade, there has been a range of initiatives to promote more efficient and sustainable practices¹⁵. One major approach, first launched in 2002, has supported "three reductions – three gains", with efforts to encourage farmers to use less seed, less fertiliser and less agro-chemicals and, in the process, achieve higher productivity, higher quality and more economic efficiency (MARD, 2011). Reports from the Department of Agriculture and Rural Development (DARD) indicated that the rate of application of this model rose from 17% in 2005 to 41% in 2008. However, progress has varied among the "three reductions" categories. Comparatively better progress has been made in reducing seed volumes and increasing the use of certified seed, although much further gains are possible.¹⁶ Some gains have been made lowering the incidence of excessive use of fertilisers, although in most areas fertiliser use is still not well calibrated to local soil conditions. Various local programmes have sought to promote integrated pest management and reduced chemicals use. Adoption rates for the "three reductions, three gains", or 3R3G programme have been high in some provinces and very low in others, with this likely to be closely associated with the presence or lack of double and (especially) triple cropped rice production.

In recent years, a variant of this scheme was introduced under the heading of "one must, five reductions" (1M5R), with the five reductions including the former three (seed, fertiliser, agrochemicals), plus the reduction in irrigation water use and post-harvest losses. The one "must" is certified seed (MARD, 2011). Technically and financially feasible models have now been demonstrated, and efforts are being made to scale up the adoption through the spread of demonstration plots and technical and financial assistance to adopting farmers. The success of these efforts will be essential not only for improving the long-term economic viability of rice production, but also in enhancing environmental sustainability. One of the "side benefits" of reducing water use and using drier soils would be to reduce methane emissions from rice cultivation. These are currently one of the highest sources of GHG emissions in Viet Nam.¹⁷

¹³ As well as the costs of methane emissions from irrigated rice production, especially in the Red River and Mekong River Deltas.

¹⁴ A recent study by Gregory *et al.* (2010) found the mean fertiliser use in Viet Nam rice to be 207 kg/ha in 2007, in comparison with 154, 130, 123, and 115 in India, Bangladesh, Pakistan, and Indonesia, respectively.

¹⁵ See Huelgas & Templeton (2010).

¹⁶ In 2009, only 46% of farmers surveyed used certified seed.

¹⁷ It is roughly estimated that rice cultivation gives off 2 tons of methane per hectare.

An example of 1M5R rice farming practice from An Giang Province is shown in Table 8.

	WS(n=66)			SA(n=76)		
	1M5R	Control	Diff.	1M5R	Control	Diff.
Seed rate (kg/ha)	115.4	191	75.6	109.0	181.7	72.7
Nitrogen (kgN/ha)	103.7	127.2	23.5	103.5	125.1	21.6
Insecticide (sprays/crop)	1.4	3.8	2.4	1.1	3.5	2.4
Fungicide (sprays/crop)	2.7	3.7	1	3.1	4.6	1.5
Water use (pump/crop)	7	8.5	1.5	6.4	7.7	1.3
Lodging rice ratio (%)	4.9	15.9	11	6.8	17.7	10.9
Yield (tonnes/ha)	7.6	7.4	0.2	5.9	5.7	0.2
Production cost (VND/kg of rice)	2,490	3,134	644	3,418	4,053	635
Profit (mil VND/ha)	21.371	17.129	4.242	12.876	8.570	4.306

Table 8: Comparison between 1M5R and traditional rice farming practice in An Giang province (2013) Source: Doan, 2013

The 1M5R programme achieved remarkable results, but awareness and adoption rates among rice farmers and thus emission reduction rates remain below potential. Moreover, topography and soil quality in different regions prevent the programme from being widely deployed. Water management plays a significant role in 1M5R because of its connection with seeds types, prevention of pest outbreaks, and applications of combine harvester machines.

Possible Implementation Mechanisms

In short, Viet Nam can maintain its food security well into the medium term even if a substantial amount of land currently designated as "rice land" is converted to other agricultural uses.

Rice land should be kept in healthy condition and managed by large-scale growers. Outside of the core areas, especially where only one rice crop can be grown per year, where conditions are less suited for rice, or where climate change impacts could be severe in the medium term, the government could establish more flexible land use arrangements, agricultural diversification, and a more diversified and vibrant rural economy in general. This would entail relaxing the administrative restrictions on "rice land designation", the provision of longer-term land use rights (to encourage investment in perennial crops, etc.), and different types of infrastructure and agricultural support services more appropriate for "higher value" yet more perishable agricultural commodities and new types of production (Trudel, 2012).

The effort to promote good farming practices in the rice sector could initially concentrate in the "core rice belt" — the areas that are currently generating most of the surplus and those that would constitute the core of production long into the future. These are the areas where many farmers will likely remain specialised rice growers, and where economies of scale and scope in programme implementation are possible. Within the "core rice belt", the government could support an incremental consolidation of land holdings up to approximately three hectares, in order to enable farmers to realise suitable economies of scale.

Establishing a farm monitoring system for rice growers would be needed in order to ensure regular data collection and analysis on a broad range of factors relevant to sustainability. This should cover, among others, social factors such as the living standards and well-being of rice growers, and evaluate the impacts of supporting policies on the target population. The monitoring system may include questionnaires distributed to rice producers via mobile phones (e.g., via SMS), or emails to the district/provincial DARDs and then, to the Department of Crop Production and other related institutions such as IPSARD in MARD. Data and analyses should be fully accessible on the MARD website and, if necessary, sent to ministry leaders via policy briefs.

The food security monitoring system also needs to be restructured to introduce the reporting of sustainable development indicators. DARD's office in all provinces should handle collecting data relating to food security and reporting it to MARD and the government. Details of some suggested indicators are shown in Table 9.

Traditional Indictor	Sustainable Development Indicators
Agricultural GDP	Agricultural GDP adjusted with consideration for addition/depletion of natural capital
Yield (tons per hectare)	Yield and value per hectare/worker/unit of water/capital invested Total factor productivity
Export volume (or gross value)	Export value per hectare Net value added Share of export value added earned by farmer
Area served by Irrigation (in hectares)	Economic value per unit of water Capacity utilisation of irrigation system Irrigated area with sustainable financing
Rice production (aggregate or per capita)	Child Malnutrition Rate Dietary Diversity Index Food Consumer Price (volatility) Index

Table 9: Sustainable development indicators for rice production

The indicator system developed for Viet Nam's agriculture sector in general and rice sector in particular will also need to be consistent with the international indicator framework developed for the SDGs under the aegis of the United Nations Statistical Commission.

4:

GOVERNANCE ARCHITECTURE AND SDG IMPLEMENTATION OPTIONS FOR CLIMATE CHANGE AND ENERGY POLICIES

This chapter looks at the governance structure for climate change and energy at central and local levels in Viet Nam, identifying relevant stakeholders, their mandates, and how they coordinate with each other in fulfilling their responsibilities. This section also presents mechanisms for funding, monitoring and reporting related to climate change and energy, and pinpoints significant challenges and weaknesses in the current governance model that may hamper sustainable development.

The chapter takes a more detailed look at electrification, as a possible SDG priority area where Viet Nam requires further progress. In addition to identifying the status of electrification and the existing gaps, the chapter also looks at possible policy, technological and capacity development actions that could be used to close the gap, as well as financial measures and incentives that could ensure the goal is met.

Relevance, Current Status and Trends

Viet Nam has significantly developed its energy sector during the past few years of reform, particularly in respect to electrification. The number of households connected to the electric grid increased from 77% in 1998 to a nearly universal coverage of 96% by 2010 (World Bank, 2012). Progress, however, has also been accompanied by an increase in Viet Nam's annual average surface temperature by approximately 0.5°C to 0.7°C and a 20-cm rise in sea levels along its coastline over the past 50 years (ISPONRE, 2009). In fact, the World Bank has ranked Viet Nam among the top five countries likely to be most affected by climate change. For example, climate change is expected to lead to more frequent floods and droughts, affecting rice crops, and consequently Viet Nam's food security and export revenue. Another major risk is posed by sea level rise, with the Mekong Delta, an area accounting for around half of the country's rice production, projected to lose 590,000 hectares due to inundation and saline intrusion (GFDRR, 2013).

The challenge that Viet Nam faces is to transition to sustainable energy sources that will not only aim at addressing the country's vulnerability to climate change, but also meet the growing demands for energy as the country continues to develop. Despite the substantial growth of Viet Nam's petroleum, coal and hydropower sectors in the past few years, the capacity of Viet Nam's power system will need to double over the next five years in order to meet the growth of energy demand based on the 2006–2010 figure of 16% increase per annum (World Bank, 2013).

Another challenge that Viet Nam has yet to overcome is rural electrification. Despite the dramatic improvements in electricity access in Viet Nam, rural electrification still lacks service quality with poor reliability and low voltage (World Bank, 2013). Thus, the rural population still relies heavily on non-commercial biomass energy sources, which accounts for almost half of total energy consumption (EU Economic and Commercial Counsellors, 2011).

Due to the fact that the energy sector remains predominantly in the public sector, the actions that the government and other relevant institutions decide to take to address these challenges will have a significant bearing on the future of the energy sector.

Lead Institutions and Their Roles

According to the governance structure of Viet Nam, energy and climate change are covered by the Ministry of Industry and Trade for energy-related issues, while the Ministry of Natural Resources and Environment covers climate change. There is also a National Committee for Climate Change chaired by the Prime Minister and other ministries that deal with climate change issues within their mandates. For mitigation, climate change involves energy and industrial agencies mostly, while adaptation involves agencies responsible for other sectors, such as agriculture, natural disaster, and construction. Energy and climate change are strongly linked, and thus require governmental agencies to cooperate.

The Ministry of Natural Resources and Environment (MONRE) is assigned by the Prime Minister as the leading climate change planning and governance agency in Viet Nam (Priambodo et al, 2013). It serves as a focal point for international treaties on climate change; prepares national climate change policies; and targets, plans and coordinates the delivery of these strategies. It also coordinates the evaluation and selection of climate change projects under the Support Program to Respond to Climate Change (SP-RCC) system, as well as plans climate change budgets with the Ministry of Planning and Investment and the Ministry of Finance (The Government, 2013a). Within MONRE, the Department of Hydro-Meteorological and Climate Change supports the ministry with climate change policy issues, while the National Hydro-Meteorology Centre is a technical agency in charge of weather forecasting, sea level measurement and hydrological information (Priambodo et al, 2013).

The Ministry of Planning and Investment (MPI) manages overall development strategies, planning and investment at the central level and is in charge of resource allocation, including Official Development Assistance, or ODA (Ibid). Within MPI, the Department of Science, Education and Natural Resources and Environment supports climate change policy formulation and fund management and leads the Green Growth Strategy (Ibid). MPI also manages economic planning of public investment in energy projects. Finally, together with the Ministry of Finance, MPI prepares annual investment plans (i.e., state budgets, concessional credits and ODA funds).

The Ministry of Finance (MOF) is the lead agency for finance management, budget allocation and risk financing (Ibid). Its Department of Public Finance is assigned by the Minister of Finance to be in charge of policy formulation, management of funds and projects relating to climate change (Ibid).

The Ministry of Agriculture and Rural Development (MARD) aims to mainstream climate change in agricultural planning. Within MARD, the Directorate of Forestry is the technical agency and resident body for Reducing Emissions from Deforestation and Degradation (REDD) (Ibid). The Directorate of Water Resources is the technical agency and resident authority for MARD's climate change programme, including food security, rural development and water resources management (Ibid).

The National Climate Change Committee (NCCC) was formed with Decision No. 43/QD-TTg in January 2012. MONRE coordinates NCCC activities alongside other ministries, namely, MPI, MOF and MARD. NCCC's roles and tasks include: (i) carrying out research for the Government and the Prime Minister on climate change approaches and measures; (ii) helping the Prime Minister coordinate line ministries on climate change strategies and programmes, green growth, energy efficiency, and emission reduction; and (iii) directing international cooperation and mobilising resources for climate change.

At the provincial level, the Provincial People's Committees are responsible for the governance of climate change issues within their territories, with the responsibility of governance on the district level going to the Department of Natural Resources and Environment (DONRE) (Joint Circular No. MONRE, 2008), which is a sub-organisation of the Committees.

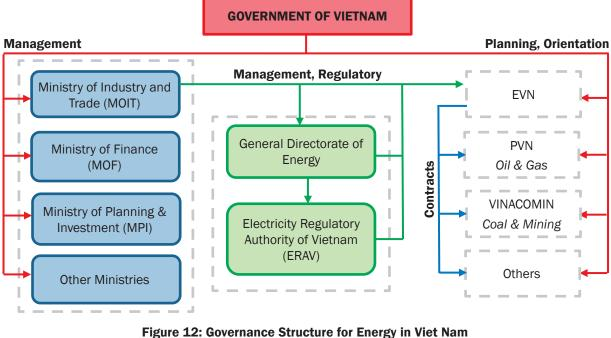
The structure of Viet Nam's energy sector governance is shown in Figure 12. The Ministry of Industry and Trade (MOIT) is responsible for managing all energy industries, including electricity, renewable energy, coal, and the oil and gas sectors. MOIT is in charge of the formulation of policies and relevant strategies and planning with respect to these sectors, and submits them to the Prime Minister for approval. MOIT is also responsible for the development of the energy sector and for reporting findings to the Prime Minister (The Government, 2012d).

MOIT's General Directorate of Energy helps the Minister of Industry and Trade implement state management functions on heavy industry and law enforcement for organisations and individuals involved in energy sector activities, including oil, fuel gas, electricity production, nuclear energy use, and new and renewable energy (Khanh, 2011).

Under MOIT, the Electricity Regulatory Authority of Vietnam (ERAV) helps the Minister regulate electricity by: (i) issuing electricity operation licenses; (ii) reviewing frameworks of electricity generation, as well as electricity wholesale prices, transmission, distribution, and service fees prepared by the electricity units; (iii) asking the Minister to issue regulations for preparing, reviewing, obtaining feedback and approving retailed electricity selling tariffs; (iv) compiling regulations and guidelines on the activities of the power market (Khanh, 2011).

At the local level, the provincial Departments of Industry and Trade (DOIT) help the Provincial People's Committees (PPCs) in managing energy, including electricity and renewable energy. DOIT is subject to the technical direction of MOIT and handles organising and implementing provincial plans on power development and renewable energy (Khanh, 2011).

In the corporate sector, Vietnam Electricity (EVN) dominates the generation and sale of electricity in Viet Nam. EVN is a state-owned enterprise working in production, transmission, distribution and sales of electricity with a charter capital of over VND48 trillion (The Government, 2013c). EVN's facilities generate about 74% of electricity production output, the remainder of which is from local or foreign independent power producers. Independent power producers play an increasingly important role in the country's electricity market. There are two major foreign power producers: Phu My 3 (output capacity of 716 MW, with a gas plant costing USD412 million) and Phu My 2.2 (output capacity of 715 MW, with a gas plant costing USD410 million). The most active independent power producers are EDF, Sumitomo, Sojitz, BP, Sembcorp, PVN and VINACOMIN.



Source: EVN (2012)

Key Policies and Financing Mechanisms

In 2008, Viet Nam launched the National Target Program to Respond to Climate Change (NTP-RCC), a fiveyear plan prioritising national climate change responses. The scope and content of the NTP-RCC includes mitigation, adaptation (including disaster risk management), and cross-cutting issues (e.g., monitoring, implementation, financial mechanisms for implementation, awareness raising, capacity building and human resource development).

The NTP-RCC sets up a governance model for implementation through the National Steering Committee, Executive Board and Standing Office, together with responsibilities of ministries, sectors, provinces, and related organisations. However, the National Climate Change Committee (NCCC) has replaced the role of NTP Steering Committee and currently is taking responsibility for directing and coordinating activities of climate change responses. The governance structure for climate change policies in Viet Nam is shown in Figure 13.

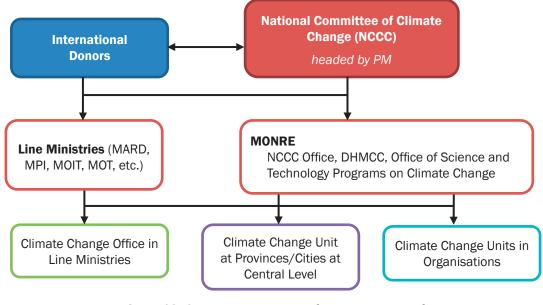


Figure 13: Governance structure for development of climate change policies in Viet Nam

Source: Nguyen (2013)

The Prime Minister approved the National Climate Change Strategy in late 2011 to promote sustainable use of resources, adaptation and mitigation for GHG emissions, sustainable development goals that safeguard people's livelihood, resilience to climate change, a low-carbon economy, and balance between national security and sustainable development.

With regard to energy, the Prime Minister signed Decision No. 1855/QD-TTg on 27 December 2007, approving Viet Nam's National Energy Development Strategy until 2020 and the Vision for 2050. Some of its objectives are to:

- supply adequate energy, including 47.5–49.5 million TOE (tons of oil equivalent) of primary energy by 2010, 100–110 million TOE by 2020, 110–120 million TOE by 2025 and 310–320 million TOE by 2050;
- develop electricity sources and grids to meet electricity demands for socio-economic development with the reliability of electricity supply at 99.7% by 2010;
- complete energy development in rural and mountainous areas and increase the rate of rural household using commercial energy for cooking to 50% by 2010 and 80% by 2020. By 2020, most rural population shall have access to electricity.

The key elements of this strategy related to the promotion of renewable energy development include diversifying renewable energy resources; encouraging research and application of renewable energy sources, with emphasis on remote areas; and increasing the share of renewable energy in total commercial primary energy supply to 3% by 2010, 5% by 2020, and 11% by 2050 (Prime Minister of the Government, 2007a).

MOF, MPI and the State Bank of Vietnam coordinate studying, developing and announcing mechanisms related to the mobilisation and efficient use of capital for investment in energy development.

The Prime Minister's Decision No.1208/QĐ-TTg on 1 July 2011 approved the National Electricity Development Master Plan 2011–2030 to be implemented by MOIT. MOIT also directs the development or import of gas and coal resources for electricity production, industry and other necessities; develops funding plan for electricity development; and chairs a working group of relevant ministries, agencies and localities to develop mechanisms and policies for investment and development projects of new and renewable energy (MOIT, 2011).

MPI develops mechanisms and policies to attract foreign investment, including both ODA and private capital. It coordinates with the MOIT in providing a sufficient budget for the preparation and promulgation of the master plan for power development. (Ibid)

MOF chairs and coordinates with related ministries and agencies the development of financial mechanisms for the development of the power sector in accordance with the approved master plan. It coordinates with MOIT the development of electricity pricing policies, according to the market mechanism. (Ibid)

EVN invests and supports power generation and transmission projects, purchases electricity from generators, imports electricity, manages and operates power transmission and distribution grids, implements solutions to reduce power loss, and develops power saving programs in electricity production, transmission and distribution. Petroleum Vietnam (PVN) and VINACOMIN also invest and operate power projects in accordance with the approved schedule. (Ibid)

Provincial People's Committees and municipalities allocate land to the local power supply; power transmission works and other projects approved in the local master plan for power development. They also coordinate closely with investors in site clearance, compensation, and resettlement for the projects of energy sources and power grids (lbid).

In addition to the state budget, funding for climate change adaptation and mitigation is still largely from ODA. Other sources of climate finance are carbon credits from the Clean Development Mechanism (CDM) and limited private sector investment. (Priambodo et al, 2013)

As climate change is a cross-sector issue, it is usually not classified as a separate line in the state budget, making it difficult to estimate how much of the state budget is used for climate change (Priambodo et al, 2013). However, Viet Nam has generated 1% of issued Certified Emissions Reductions (CERs) from CDM projects, which comes to around 7,547,000 CERs, amounting to a carbon credit revenue of about €2,415,040, which is equivalent to around VND56 billion (Priambodo et al, 2013). Since 1998, about USD64 billion (equivalent to around VND1378 trillion) has been pledged in ODA to Viet Nam, which makes bilateral and multilateral funding the primary sources of climate finance (Tirpak et al., 2012).

The SP-RCC was established to provide donor support for the implementation of the NTP-RCC (Priambodo et al, 2013). Distribution of funding under the SP-RCC follows the state budget law and the ODA funding flow regulations (The Government, 2006). All budget support to SP-RCC is directed to the central budget (Priambodo et al, 2013). MONRE leads the evaluation and selection of climate change projects submitted to the SP-RCC fund based on the criteria listed in Decision No. 1719/QD-TTg. The list of selected and prioritised projects put together by MONRE is submitted to the MPI (Priambodo et al, 2013). MPI allocates the budget for the selected projects from the central budget, submits the budget allocation to the MOF, which then passes along this funding to the local level (MONRE, 2013).

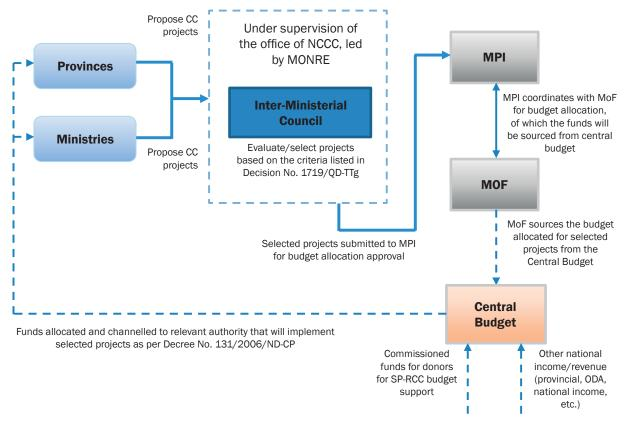


Figure 14: Project evaluation and funds channelling flow for SP-RCC (Priambodo et al, 2013)

There are various funds that finance energy sector projects, particularly those aimed at enhancing energy efficiency or renewable energy development. The following are some of the most prominent:

- The Clean Technology Fund (CTF) supports direct finance for 2,000 MW of private sector energy efficiency and renewable energy projects. The government of Viet Nam developed an investment plan in coordination with the Asian Development Bank, the World Bank, and key Vietnamese stakeholders, to mobilise USD250 million from the CTF for targeted renewable energy and low carbon investments in the power, transport, and industrial sectors.
- The Vietnam Environmental Protection Fund (VEPF) was established under MONRE to finance environmental protection and CDM activities, including monitoring and managing of certificates and the sale and distribution of CERs (Priambodo et al, 2013). The VEPF has disbursed about USD50 million in loans for 156 environment projects in Viet Nam (USAID, 2014). VEPF also funded renewable energy projects, including projects in hydropower, biogas, and energy efficiency (i.e., unfired bricks) to develop them under the United Nations Framework Convention on Climate Change.
- The Fund for Energy Saving, recently established by the Danish Embassy in Viet Nam in collaboration with MOIT, has a total budget of USD 11 million for business investment.

1. Energy pricing

MOIT sets electricity tariffs for energy pricing, especially for electricity, except for isolated networks where they are set by local electricity retailers. Both urban and rural residential rates are cross-subsidised by higher rates for industry, commerce, and foreign consumers (U.S. Commercial Service, 2014). Electricity prices vary depending on the time of consumption, to encourage people to save and consume electricity in off-peak hours.

Electricity prices were raised by 5% in August 2013, following the decision of the Ministry of Industry and Trade. EVN increased its electricity price from VND71.85 to VND 1,508.85 per kWh on average (Phuong, 2013). The first 50 kWh used by poor and low-income households is priced in the lowest range. Poor households¹⁸ will enjoy a subsidy of VND30,000 per household per month for electricity bills (The Government, 2011c).

2. Incentives

The government has shown its commitment to making policies that incentivise climate change mitigation and adaptation by promoting energy efficiency, reforestation and the development of respective livelihoods. However, since the policies are diverse and scattered across sectors and agencies, it is quite difficult to track them and their effects. The impact of these policies has remained very limited so far, as the system lacks concrete and attractive targets for potential investors.

During the project development phase, renewable energy projects will be exempt from import and valueadded tax, and receive investment cost support (Khanh, 2011). During the operation phase, they will enjoy a preferential corporate tax rate, access to free land, accelerated depreciation rates and will be offered a purchasing price equivalent to match the avoided cost of the system (Khanh, 2011).

There is also pricing subsidy for the poor. For example, Decision No. 2409/QD-TTG by the Prime Minister in 2011 provided VND930 billion in the same year to help poor households pay electricity bills and used social security expenditure of the central budget to support electricity bills for poor households under national poverty line (The Government, 2011d).

Box 2: Summary of incentives for renewable energy projects

The Viet Nam government offers the following incentives:

- Renewable energy power plants can receive funds for investment, as well as exemptions from electricity tariffs and taxes.
- Investors can benefit from exemptions from import tax and land fee over a given time.
- Investors are offered preferential loans of up to 80% of the investment costs of projects in renewable energy enterprises.

The existing incentives have not been sufficient yet for a boom of renewable projects and the sale of renewable energy products. There is definitely a potential for more options in supporting renewable energy projects.

Sources: Nam, et el. (2012) and Renewable Energy Project (n.d.)

Monitoring and Reporting Mechanisms

Generally, MOIT is in charge of monitoring the implementation of energy development strategies and reporting to the government, based on reports by local Departments of Industry and Trade and local governments. The situation is similar in the case of climate change, with the main responsibility held by MONRE. However, there is usually insufficient information as to how the strategies are being implemented, particularly at the local levels.

¹⁸ "Poor households" in Viet Nam are defined by having an income of less than VND400,000 (USD 20) per month (The Government, 2011b).

⁵² Securing Means of Implementation in Viet Nam

There are several options for improvement with regard to effective and streamlined monitoring and reporting mechanisms, as well as the governance of climate change in general:

- Coordinating mechanisms between MONRE and other line ministries, to enhance the role of National Climate Change Committee, as well as cooperation among Provincial People's Committees (PPCs) and PPCs with ministries.
- Raising awareness and building capacity are essential. It is very important that awareness is raised further, technical advice on climate change mainstreaming is provided, and that capacities are built during the implementation of the NTP-RCC (AIT-UNEP RRC.AP, 2010).
- Expanding sources of funding and attracting financial aid for climate change mitigation and adaptation purposes, both from domestic or international.

Selected SDG Sub-Goal and Its Relevance for Viet Nam

The Small Planet report's SDG sub-goal 8.1 states, "Everyone has access to sufficient energy and consumption is efficient and sustainable." (Pinter et al., 2013) The country has had impressive achievements in electrification. Around 2.5% of households used electricity in 1975, and the figure increased to more than 98% in 2013. In particular, nearly 97% of rural households used electricity. Electrification has changed substantially the livelihood of millions of Vietnamese people, especially those living in the countryside and in remote areas in many respects: from income to education, health, transportation and access to information. While the government aims to reach 100% electricity access by 2020, this objective is a tough target given the difficulty of constructing the grid in remote areas with difficult terrain. There are still around 1 million people without access to electricity, and 98% of those who already have access experience occasional service disruptions. The sustainability of supply is in question; therefore, electrification is a significant issue for SDGs in Viet Nam.

The government has built a clear policy framework with a set of principles, long-term goals and national commitments to the development and implementation of off-grid rural electrification (USAID, 2014).

For one, the Master Power Plan VII for 2011–2020 contains a strategy for rural power supply. The government will have EVN develop the national power grid to supply power to 100% households by 2020. The aims are as follows (MOIT, 2011):

- To develop the national power system to supply sufficient electricity to rural areas. In case the national power grid cannot reach these areas, the government will provide investment and support policies for the development of local power generation to ensure that by 2020, electricity is available to 100% of households.
- To support socio-economic development, including developing power supply system in remote areas, especially if it concerns ethnic minorities, maintaining defence security, and improving livelihoods, physical and mental well-being.
- To establish a government programme that provides investment necessary for the provision of power supply to all hamlets and the ethnic minorities of the Central Highlands.
- To upgrade the rural power grid to increase supply capacity and the quality of electricity and to reduce transmission related power loss.

The estimated total capital cost of this rural electrification programme is about USD1.5 billion for about 550,000 households. The national budget will finance 85% of this cost while local resources and EVN will cover the remaining 15%.

Electrification of Remote Areas

The Master Power Plan VII (MOIT, 2011) set out for the national power grid to cover all 63 provinces and 98% of districts by September 2009. Of those, 11 rural districts out of a total of 547 have yet to connect to the power grid. Instead, they receive electricity produced by local diesel generators and small hydropower plants. At a community level, 97.93% of communes have access to electricity, in which 97.5% of communes are connected to the power grid and 0.5% use local generation (USAID, 2014). Currently,

2.07% of communes are without electricity. At the household level, 94.7% of rural households, or 96% of all households in Viet Nam, are connected to the national grid according the Master Power Plan. Some 58,961 households, or 0.3% of total households, access electricity from local, decentralised power generation (USAID, 2014).

Figures from EVN's companies also show improvement in electrification. In 2009, there were 784,470 households with no connection and 56,010 households with decentralised electricity supply. In 2012, these figures were reduced to 549,131 and 30,925 households, respectively (MOIT, 2011).

Retail electricity prices for domestic consumption in off-grid areas, such as rural areas, highlands and islands, are approved by the Provincial People's Committees. These cannot exceed the annually adjusted ceiling price of VND3,772 per kWh and the floor price of VND2,263 per kWh (MOIT, 2013). Owners and investors of decentralised electricity production receive subsidies for their losses incurred when selling electricity to local customers at the regulated price.

Electricity consumption in Viet Nam is growing from a very low base (USAID, 2014). In 1995, consumption was 156 kWh per capita per year. By 2009, this increased to 865 kWh per capita per year. This average electricity consumption is still low compared to other East Asian and Pacific countries, at 1,883 kWh per capita year for 2007, and other low and middle-income countries worldwide, at 1,606 kWh per capita per year (MOIT, 2011).

Box 3: News excerpt on access to national power grid for a remote island in Central Viet Nam

Ly Son Island's [in Quang Ngai Province] historic connection to the national power grid through an undersea cable line overjoyed islanders on September 28, 2014 as they can now have 24-hour access to electricity at lower tariffs.

The cable line is forecast to bring VND16 billion in annual economic benefits, give a much-needed boost to social and economic development on the island with a population of more than 22,000 people.

Previously the island's 5,000 households could use electricity from 5 p.m. to 11 p.m. daily as the diesel-fuelled power station was capable of turning out a mere 10,000 kWh a day. This shortage of supply made power prices expensive. With the availability of electricity around the clock the island will have the opportunity to boost its maritime economy and tourism.

The provincial government could now expect an increase in tours to the island and that sufficient power supply could ensure better services at lower prices.

Source: Saigon Times Daily (2014)

Almost every survey on rural electrification in Viet Nam indicates the importance of proper training and knowledge transfer (World Bank, 2011). This includes enterprises interested in energy projects often having limited skills in developing plans to attract sufficient financing. Local enterprises also have limited information on available technologies abroad, which leads to low-quality imports.

Major sources of inefficiency include old technologies and poor energy management practices. Most existing coal and oil-fired plants have low fuel efficiency, due to old facilities and technology (World Bank, 2006). In 2005, energy losses in power generation amounted to 9.5% of total primary energy consumption (Tien & Deepak, 2011).

Further improved reliability of electricity provision is needed to prevent blackouts and brownouts. This includes improving the power network to reduce transmission losses and increase energy efficiency. Alternative energy sources are also important in supporting sustainable development, but renewable energy is under-developed and plagued by high costs and technical failures.

Possible Implementation Mechanisms

For rural electrification, the engagement of all levels of government early in the decision-making process is essential for long-term success. The responsibilities for project planning, development and implementation need to be shared among various stakeholders. A collaborative approach increases ownership and commitment of the different actors and ensures that decisions are taken close to the operational level (ASEAN Centre for Energy, 2013).

While centralised planning risks disconnection from provincial and local actors and may not reach the intended beneficiaries, bottom-up approaches have been the centrepiece of successful rural electrification programmes (ASEAN Centre for Energy, 2013). The involvement of local communities, district and provincial governments at an early stage clarifies local needs and demands and ensures success in the long run. Conducting a comprehensive socio-economic baseline study of the target community before implementing a rural electrification project helps monitor progress (ASEAN Centre for Energy, 2013).

Entrusting a single institution with the overall steering, coordination and promotion of rural electrification activities allows for efficient resource allocation and consistent planning. Several other institutions need to be included as coordinating parties, but should not be allowed to implement activities on their own account. It is advisable that the body in charge establishes a common national guideline for monitoring and evaluating the impacts of rural electrification projects (ASEAN Centre for Energy, 2013).

The plan also needs to take into consideration the roles and contribution of women in electrification projects, considering that they are among the principal beneficiaries. Access to electricity may significantly improve their health, income and status. Also, in some rural villages, women are often heads of the households and responsible for household energy expenditures. Their willingness to pay for electricity is thus vital for project planning (ASEAN Centre for Energy, 2013).

Policies promoting electrification should include a development strategy with realistic action plans, transparent electricity pricing and financing policies. For instance, the 1999 Rural Electrification Policy Paper required entities supplying electricity to rural consumers to be provided with adequate financial incentives to remain in business and maintain an acceptable level of service (ASEAN Centre for Energy, 2013).

The financial incentives and electricity pricing policies should include specifications for rural electrification projects such as criteria for entities eligible for financial incentives and principles for pricing.

Areas/Period	2010-2015	2015-2020	Total (2010-2020)
Northern provinces	7,698	8,924	16,622
Central provinces	2,597	2,975	5,572
Southern provinces	6,651	8,684	15,335
Total	16,946	20,583	37,529

Table 10: Estimated budget for rural electrification programme in the period of 2010–2020 (VND billion)

Clear principles for cost sharing should be established in order to mobilise various resources to finance rural electrification efforts. For example, the central authority (possibly supported by international partners) could provide the budget for project development and equipment procurement, while the provincial government could cover construction costs with the local community contributing labour for construction and installation. The provisions of financial support by provincial, district and local authorities are therefore important factors to rapidly increase access to electricity in off-grid rural areas (ASEAN Centre for Energy, 2013).

The involvement of international partners helps not only with securing funding but also with access to technical expertise on the management of rural electrification programmes. The establishment of a central electrification fund could help mobilise contributions either from government budgets or grants and/or soft loans from international and local financial institutions, independent from annual government budget cycles (ASEAN Centre for Energy, 2013).

Apart from public and private financing, public-private partnership schemes may be of use. They can offer lower tariffs of electricity, make project setup and implementation more efficient, and ensure the operation of rural electricity systems remain economically viable (ASEAN Centre for Energy, 2013).

Local banks and microfinance institutions can also offer preferential micro-credits to rural villagers to pay for electricity services and to initiate or expand their productive activities. This can help increase the number of customers, thereby improving the financial viability of the electrification project by broadening the economic base (ASEAN Centre for Energy, 2013).

REFERENCES

- Abbott, K. W., Genschel, P., Snidal, D. & Zangl, B. (2012). Orchestration: Global Governance through Intermediaries. SSRN, 1–35.
- AIT-UNEP RRC.AP (2010). "Scoping Assessment Report: Viet Nam." http://www.climateadapt.asia/ resources/publication/view/48
- Bernstein, S, Gupta, J., Andresen, S., Haas, P.M., Kanie, N., Kok, M., Levy, M., & Stevens, C. (2014). Coherent Governance, the UN and the SDGs. 4. Post2015/UNU-IAS, Policy Brief. Tokyo: United Nations University.
- ASEAN Centre for Energy. (2013). ASEAN Guideline on Off-grid Rural Electrification Approaches. http://aseanenergy.org/media/documents/2013/04/11/a/s/asean_guideline_on_off-grid_rural_ electrification_final_1.pdf
- Berliner, T., Thanh, D.K., & McCarty, A. (2013). *Inequality, Poverty Reduction and the Middle-Income Trap in Vietnam*. Ho Chi Min City: EU Delegation to Vietnam. http://mekongeconomics.com/dev/images/stories/ FILE%20PUBLICATIONS/EU%20Blue%20Book.pdf
- Beresford, M. (2008). Doi Moi in Review: The Challenges of Building Market Socialism in Vietnam. *Journal* of Contemporary Asia 38 (2), 221–43.
- Biogas Project. (n.d.). Carbon Financing: Certification. http://www.biogas.org.vn/english/Carbon-financing/ Certification.aspx
- Central Emulation Department of Ministry of Home Affairs. (2013). Guidance 481/HD-BTDKT on Awards for districts, communes, villages and households achieving sustainable poverty reduction.
- Chi, Quynh (2014). "Multidimensional Approach Key t Sustainable Poverty Reduction." Talk Vietnam. http://www.talkvietnam.com/2013/10/multidimensional-approach-key-to-sustainable-poverty-reduction/
- Dang, V., Do, T., Nguyen, C., Phung, T. & Phung T. (2013). "Achievements and challenges in the progress of reaching millennium development goals of Vietnam." Munich Personal RePEc Archive. 28 January 2013. http://mpra.ub.uni-muenchen.de/54207/
- Dao, T.A., & Sautier, D. (2013). Local Food Systems in Vietnam: Strengths and Opportunities. Centre for Agrarian System Research and Development (CASRAD), Vietnam Academy of Agricultural Sciences (VAAS). http://www.fftc.agnet.org/library.php?func=view&style=type&id=20131024113041
- Department of Preventive Medicine and Environment of Ministry of Health Care. (2009). Circular no 02/2009/TT-BYT on national technical regulation on domestic water quality.
- Do, T., & Sharma, D. (2011). Vietnam's energy sector: A review of current energy policies and strategies. *Energy Policy*, 39, 5770–5777.
- Environmental Performance Index (EPI). (2014). Country Profile: Vietnam, EPI 2014. Yale University. http://epi.yale.edu/epi/country-profile/viet-nam
- EU Economic and Commercial Counsellors. (2011). 2011 Commercial Counsellors Report on Vietnam. http://eeas.europa.eu/delegations/vietnam/documents/eu_vietnam/greenbook_11_en.pdf.
- EVN. (2012). "Vietnam Electricity and Power Development of Vietnam." Presentation. http://intpow. com/?id=1940&download=1

- Food and Agriculture Organization of the United Nations (FAO). (2014). Prevalence of undernourishment (%) (3-year average). http://faostat3.fao.org/download/D/FS/E
- Food and Fertilizer Technology Center. (2014). Food Security Policies of Vietnam. http://ap.fftc.agnet.org/ ap_db.php?id=212
- Garbutt, N., & Coetzer, E. (2005). Options for the development of National/Sub-regional Codes of Good Agricultural Practice for Horticultural Products Benchmarked to EurepGAP, Consultation Draft (September 2005), Presentation to UNCTAD. http://r0.unctad.org/trade_env/test1/meetings/inmetro2/EurepGAP_benchmarking_UNCTAD_N ovember-NG.pdf
- Global Facility for Disaster Reduction and Recovery (GFDRR). (2013, May). Country Program Update: Vietnam. http://www.gfdrr.org/sites/gfdrr.org/files/Vietnam_Country_Program_Updates_2013.pdf.
- Government Statistics Office (GSO). (2004). Results of the Viet Nam household living standards survey 2004 (VHLSS)
- Government Statistics Office (GSO). (2006). Results of the Viet Nam household living standards survey 2006 (VHLSS)
- Government Statistics Office (GSO). (2008). Results of the Viet Nam household living standards survey 2008 (VHLSS) http://www.gso.gov.vn/default_en.aspx?tabid=515&idmid=5&ItemID=9647
- Government Statistics Office. (2010). Results of the Vietnam Household Living Survey 2010, VASS (Vietnamese Academy of Social Sciences). 2011. Poverty Reduction in Viet Nam: Achievements and Challenges. Hanoi: The World Publisher
- Government Statistics Office (GSO). (2010). Results of the Viet Nam household living standards survey 2010 (VHLSS) http://www.gso.gov.vn/default_en.aspx?tabid=515&idmid=5&ItemID=12426
- Gregory, D.I., Haefele, S.M., Buresh, R.J., Singh, U., (2010). Fertilizer use, markets, and management. In: Pandey, S., Byerlee, D., Dawe, D., Dobermann, A., Mohanty, S., Rozelle, S., & Hardy, B. (Eds.), Rice in the Global Economy: Strategic Research and Policy Issues for Food Security. International Rice Research Institute, Los Baños, Philippines, pp. 231–263,
- Gupta, J. (2002). Global sustainable development governance: Institutional challenges from a theoretical perspective. *International Environmental Agreements* 2(4), 361–388.
- Huelgas, Z.M., & Templeton, D.J. (2010). Adoption of crop management technology and cost-efficiency impacts: the case of Three Reductions, Three Gains in the Mekong River Delta of Vietnam. In: Palis, F.G., Singleton, G.R., Casimero, M.C., Hardy, B. (eds.), Research to Impact: Case Studies for Natural Resource Management for Irrigated Rice in Asia. Los Baños: International Rice Research Institute (IRRI).
- International Labour Organisation (ILO). (n.d.). Viet Nam (532) Social assistance and services. http:// www.ilo.org/dyn/natlex/natlex4.detail?p_lang=en&p_isn=91859&p_country=VNM&p_count=532&p_ classification=15.05&p_classcount=2
- Institute of Strategy and Policy on Natural Resources and Environment (ISPONRE). (2009). Viet Nam Assessment Report on Climate Change (VARCC). http://www.unep.org/pdf/dtie/VTN_ASS_REP_CC.pdf
- Institute of Strategy and Policy on Natural Resources and Environment (ISPONRE) (2012). *Viet Nam* Assessment Report on Climate change (VARCC). http://www.unep.org/pdf/dtie/VTN_ASS_REP_CC.pdf
- Japan International Cooperation Agency (JICA). (2008). A Study on National Energy Master Plan. Tokyo: The Institute of Energy Economics, Japan.
- Khanh, N.Q. (2011). "Information on wind energy of Vietnam." GIZ/MoIT Wind Energy Project. http://www. renewableenergy.org.vn/uploads/Publications/Information_on_wind_energy_in_vietnam_ENG_Final.pdf
- Kemp, R., Parto, S., & Gibson, R.B. (2005). Governance for sustainable development: moving from theory to practice. *International Journal of Sustainable Development* 8(1), 12–30.

- Linnemann, B. (2011). Rural electrification, path dependence, and energy alternatives for sustainable development in Vietnam, thesis. Hamburg: University of Hamburg. http://clisec.zmaw.de/fileadmin/user_upload/fks/publications/theses/Thesis_Linnemann_2011.pdf
- Mekong Development Research Institute (MDRI) (2013). "Vietnam National Report 2013 (For Economic and Social Council Annual Ministerial Review)." 1 May 2013. http://mdri.org.vn/images/2013/ECOSOC_Revised_May01.pdf
- Ministry of Agriculture and Rural Development (MARD) (2008). "VIETGAP: Good Agricultural Practices for Production of fresh fruit and vegetables in Vietnam." Available at http://www.unido.org/fileadmin/user_media/News/2008/VIETGAP-Fruit_and_Vegetables-English.pdf
- Ministry of Agriculture and Rural Development (MARD) (2011). "Beyond the 'Rice Bowl': Building on Past Gains to Enhance the Quality, Sustainability, and Equity of Growth in the Mekong Delta." Collaborative Research Program Policy Note No. 2. http://www.isgmard.org.vn/VHForums/forums%20doc/Rice%20 in%20cantho/Vn%20Policy%20Note%202%20mekong%20delta.docx
- Ministry of Agriculture and Rural Development (MARD) (2012). "Proposal on Restructuring the Agricultural Sector towards Greater Added Value and Sustainable Development." Hanoi, July 2012. http://www.isgmard.org.vn/VHDocs/DocsPub/ARDSectorStrategyPolicy/2012_July_Restructuring_paper%20 Minister%20approved.pdf
- Ministry of Industry and Trade (MOIT). (2011). The National Master Plan for Power Development Plan period 2011–2020 with the vision towards 2030. Decision 1208/QD-TTg, approved by the Prime Minister on 21/07/2011. (The document was written in 2009. See Chapter 10; the electrification development for rural mountainous areas and islands.)
- Ministry of Industry and Trade (MOIT). (2013). Circular No 19/2013/TT-BCT (31 July 2013) Provisions on electricity selling price and implementation guidance.
- Ministry of Natural Resources and Environment (MONRE). (2008). Joint Circular No. 03/2008/TTLT-BTNMT-BNV (15 July 2008) providing regulations on functions, tasks, competences and organizational structures of agencies specialized on natural resources and environment of People's Committees of all levels.
- Ministry of Natural Resources and Environment (MONRE). (2013). Joint Circular No.03/2013 (5 March 2013) on guiding fund mechanism management for Support Program to Respond to Climate Change
- Miyazawa, I., & Yoshida, T. (2013). Post-2015 global goal-setting: Attention to ownership, partnership and evidence needed. *Researchers' Viewpoint*. Hayama: IGES. http://www.iges.or.jp/en/commentary/201306_miyazawa.html
- Nam, P.K., Quan, N.A., & Binh, Q.M.Q. (2012, December). Investment Incentives for Renewable Energy in Southeast Asia: Case study of Viet Nam. Policy Brief. International Institute for Sustainable Development. http://www.iisd.org/pdf/2013/investments_incentives_viet_nam.pdf
- National Institute for Agricultural Planning and Projection (NIAPP). (2010, November). Policy research on Vietnam's food security and rice value chain dynamics: Theme 1 Food security research, draft report, Hanoi.
- Nguyen, C.Q. (2012). "Greening ĐổI MớI: An Outlook on the Potential of Green Jobs in Vietnam." Fredrich Ebert Stiftung. September 2012. http://www.fes-asia.org/media/publication/2012_GreeningDoiMoi_ FES-EoT_Study_Nguyen.pdf.
- Nguyen, C., Phung, T., Phung, T., Vu, N., & Westbrook, D. (2012). "The Impact of a National Poverty Reduction Program on Ethnic Minorities in Vietnam: The Lens of Baseline and Endline Surveys." Mekong Development Research Institute. 15 November 2012. http://mpra.ub.uni-muenchen.de/50477/
- Nguyen, D.C. (2014). "Understanding 'linking together the four houses' in rice production and commerce: a case study of An Giang provice, Vietnam and lessons learnt from Chiba prefecture, Japan." Institute of Developing Economies, Japan External Trade Organization. http://www.ide.go.jp/English/Publish/ Download/Vrf/pdf/486.pdf

- Nguyen, L. (2013). Country Institutional Arrangements for LCDS and NAMAs Development and Implementation. Presentation at Capacity Building Workshop on "Low Carbon Development and Nationally Appropriate Mitigation Action". Hai Phong, Viet Nam, 13–15 May.
- Nicetic, O., Van de Fliert, E., Van Chien, H., Mai, V., & Cuong, L. (2010). Good agricultural practice (GAP) as a vehicle for transformation to sustainable citrus production in the Mekong Delta of Vietnam. Paper presented at the Building sustainable rural futures: the added value of systems approaches in times of change and uncertainty. 9th European IFSA Symposium, Vienna, Austria, 4–7 July.
- Ohno, K. (2009). Avoiding the middle-income trap: renovating industrial policy formulation in Vietnam. ASEAN Economic Bulletin, 26(1), 25–43.
- Phuong, K. (2013). Power price goes up by 5%. Online newspaper of the government of the socialist republic of Vietnam.
- Pinter, L., Almassy, D., & Hatakeyama, S. (2014). Sustainable Development Goals and Indicators for a Small Planet. Part II: Measuring Sustainability. Singapore: ASEF. http://www.asef.org/images/stories/publications/documents/ENVforum-Part_II-Measuring_Sustainability.pdf
- Pinter, L., Almassy, D., Antonio, E., Niestroy, I., Olsen S., & Pulawska, G. (2013). Sustainable Development Goals and Indicators for a Small Planet. Part I: Methodology and Goals Framework. Singapore: ASEF. http://www.asef.org/images/stories/publications/ebooks/ASEF_Report_Sustainable-Development-Goals-Indicators_01.pdf
- Priambodo, C., Streiferdt, V., Tanzler, D., & Emmling, E. (2013, August). CDKN-GIZ Project Roadmap for Vietnam: Status of Climate Finance in Vietnam. Singapore & Berlin: Climate and Development Knowledge Network. http://www.adelphi.de/files/uploads/andere/pdf/application/pdf/vietnam_climate-finance-report_giz_adelphi.pdf
- Quangnam People's Committee. (2014). Resolution 11/2014/NQ-HDND on implementing policy incentives on sustainable poverty reduction in 2014-2015 in Quang Nam
- Renewable Energy Project. (n.d.). Electricity Sector in Vietnam: Renewable Energy in Vietnam. http://www.renewableenergy.org.vn/index.php?page=renewable-energy-in-vietnam
- Robinson, J. (2004). Squaring the circle? Some thoughts on the idea of sustainable development. *Ecological Economics* 48(4), 369–384.
- Saigon Times Daily. (2014). Ly Son's historic link to national power grid, September 29. http://english. thesaigontimes.vn/36937/Ly-Son%E2%80%99s-historic-link-to-national-power-grid.html
- Son, H.H. (2012). Inequality of Human Opportunities in Developing Asia. Asian Development Bank. http://www.adb.org/sites/default/files/publication/29902/economics-wp-328.pdf
- SNV Vietnam. (n.d.). Programmes: Renewable Energy. http://www.snvworld.org/en/countries/vietnam/ourwork/programmes/renewable-energy
- Thang, T.C. (2014). "Food Security Policies of Vietnam." Food & Fertilizer Technology Center for the Asian and Pacific Region. http://ap.fftc.agnet.org/ap_db.php?id=212
- The Government of Viet Nam (The Government). (2006). Decree No. 131/2006/ND-CP (9 November 2006) promulgating the Regulation on management and use of official development assistance (ODA).
- The Government of Viet Nam (The Government). (2008a). Decree No. 116/2008/ND-CP (14 November 2008) prescribing functions, tasks, powers and organizational structure of Ministry of Planning and Investment.
- The Government of Viet Nam (The Government). (2008b). Resolution No. 30a/2008/NQ-CP (27 December 2008) on Program for sustainable and fast poor elimination in 61 poor communes.
- The Government of Viet Nam (The Government). (2009). Resolution No. 63/NQ-CP (23 December 2009) on National Food Security.

- The Government of Viet Nam (The Government). (2011a). Decision No. 09/2011/QD-TTg (30 January 2011) setting norms on poor households and households in danger of falling into poverty for the 2011–2015 period.
- The Government of Viet Nam (The Government). (2011b). Decision No. 268/QD-TTg (23 February 2011) providing the electricity retail price tariff.
- The Government of Viet Nam (The Government). (2011c). Resolution No. 80.NQ-CP (19 May 20011) on Sustainable Poverty Reduction during 2011–2020.
- The Government of Viet Nam (The Government). (2011d). Decision No. 2409/QD-TTg (19 December 2011) providing expense to support poor households on payment for electricity bills
- The Government of Vietnam (The Government). (2012). Implementation of Sustainable Development in Vietnam — National Report at the United Nations Conference on Sustainable Development (RIO+20). Hanoi: Government of Vietnam. https://sustainabledevelopment.un.org/content/ documents/995vietnam.pdf
- The Government of Viet Nam (The Government). (2012a). Resolution no. 10/NQ-CP (10 April 2012) on Action plan for the implementation of socio-economic development strategy 2011–2020 and the 5 years plan for country development 2011–2015
- The Government of Viet Nam (The Government). (2012b). Decree No.42/2012/NDCP (11 May 2012) on paddy land use and management.
- The Government of Viet Nam (The Government). (2012c). Resolution 15 NQ/TW (1 June 2012) on Major Issues in Social Policies of the Period 2012–2020.
- The Government of Viet Nam (The Government). (2012d). Decree No. 95/2012/ND-CP (12 November 2012) prescribing functions, tasks, powers and organizational structure of Ministry of Industry and Trade.
- The Government of Viet Nam (The Government). (2013a). Decree No. 21/2013/ND-CP (4 March 2013) prescribing functions, tasks, powers and organizational structure of Ministry of Natural Resources and Environment
- The Government of Viet Nam (The Government). (2013b). Decree No. 199/2013/ND-CP (26 November 2013) prescribing functions, tasks, powers and organizational structure of Ministry of Agriculture and Rural Development.
- The Government of Viet Nam (The Government). (2013c). Decree No. 205/2013/ND-CP (6 December 2013) on charter of organization and operation of Vietnam Electricity.
- The Government of Viet Nam (The Government). (2013d). Decree No. 215/2013/ND-CP (23 December 2013) prescribing functions, tasks, powers and organizational structure of Ministry of Finance.
- The National Assembly. (2000). Resolution no 41/2000/NQ-QH10 on implementation of secondary education proliferation

The National Assembly. (2004). Law no. 25/2004/QH11 on child protection, care and education.

The National Assembly. (2005a). Law no. 38/2005/QH11 on education.

- The National Assembly. (2005b). Law no 56/2005/QH11 on housing.
- The National Assembly. (2009a). Law no. 39/2009/QH12 on the elderly.
- The National Assembly. (2009b). Law no. 40/2009/QH12 on medical examination and treatment.
- The National Assembly. (2009c). Law no. 41/2009/QH12 on telecommunications.

The National Assembly. (2010). Law no. 51/2010/QH12 on persons with disabilities.

The National Assembly. (2013). Constitution of the Social Republic of Vietnam.

The National Assembly. (2014a). Law no. 46/2014/QH13 on amendments to the law on health insurance.

- The National Assembly. (2014b). Resolution no. 76/2014/QH13 on facilitating implementation of sustainable poverty reduction towards 2020.
- The Prime Minister of Government. (2007). Decision no.20/2007/QD-TTg on approving the national target program on poverty reduction in the 2006–2010 period. <u>http://www.moj.gov.vn/vbpq/en/Lists/Vn%20 bn%20php%20lut/View_Detail.aspx?ltemID=4248</u>
- The Prime Minister of Government (2007a). Decision no. 1885/2007/QD-TTg approving Viet Nam's National Energy Development Strategy until 2020 and the Vision for 2050.
- The Prime Minister of Government (2010). Text No.430/TTg-KTN (12 March 2010) on rice consumption of farmers.
- The Prime Minister of Government. (2011). Decision no.2127.QD-TTg on approving national strategy on housing development through 2020, with a vision towards 2030.
- The Prime Minister of Government. (2012) Decision no. 01/2012/QĐ-TTg on some policies supporting the application of the method of good agricultural practices to agriculture, silviculture, and aquaculture.
- The Prime Minister of Government. (2012) Decision No. 124/QD-TTg of 02/02/2012 approving the master plan for agricultural production development through 2020, with a vision toward 2030.
- The Prime Minister of Government. (2012a). Decision 432/QĐ-TTg on Sustainable Development Strategy for 2011–2020.
- The Prime Minister of Government. (2012b). Decision 1489/QD-TTg approving national target program on sustainable poverty reduction in the 2012–2015 period.
- Tien, M.D. & Deepak, S. (2011). Vietnam's energy sector: A review of current energy policies and strategies. *Energy Policy* 39, 5770–5777.
- Tirpak, D., Stasio, K., & Tawney, L. (2012, August). Monitoring the reception of international climate finance by developing countries. Working Paper, World Resources Institute. http://pdf.wri.org/monitoring_ receipt_of_international_climate_finance_by_developing_countries.pdf
- Tran, C. T. (2014). "Overview of Agricultural Policies in Vietnam." *Institute of Policy and Strategy for Agriculture and Rural Development.* http://ap.fftc.agnet.org/ap_db.php?id=195&print=1
- Trudel, B. (2012). "Chain Analysis of Ga Gay Sticky Rice of Yen Lap District, Phu Tho Province." VECO Vietnam. April 2012. http://www.veco-ngo.org/sites/www.veco-ngo.org/files/page/bijlage/rice_chain_ analysis_report_april_2012_2.pdf
- Trung, L. H. (2013). Sustained and inclusive economic growth, macroeconomic policy questions (including international trade, international financial system and external debt sustainability), infrastructure development and industrialization. Fifth Session of General Assembly Open Working Group on Sustainable Development Goals, New York. http://sustainabledevelopment.un.org/content/ documents/8317vietnam8.pdf
- United Nations. (2014a). The Road to Dignity by 2030: Ending Poverty, Transforming All Lives and Protecting the Planet. Synthesis Report of the Secretary-General On the Post-2015 Agenda. New York: UN. Available at: http://www.un.org/disabilities/documents/reports/SG_Synthesis_Report_Road_to_ Dignity_by_2030.pdf
- United Nations. (1993). Agenda 21: Programme of Action for Sustainable Development. New York: United Nations. http://sustainabledevelopment.un.org/content/documents/Agenda21.pdf

- United Nations. (2000). United Nations Millennium Declaration: Resolution A/RES/55/2 adopted by the General Assembly. September 18, 2000. New York: UN. Available at: http://www.un.org/millennium/ declaration/ares552e.pdf
- United Nations. (2014b). Open Working Group Proposal for Sustainable Development Goals. New York: UN. http://undocs.org/A/68/970
- United Nations Department of Economic and Social Affairs. (n.d.). Group of 77 and China Common Position on Means of Implementation of SDGs. https://sustainabledevelopment.un.org/content/ documents/4209G77%20common%20position%20MOI.pdf
- United Nations Development Programme (UNDP). (2014). Table 2: Human Development Index trends, 1980–2013, Human Development Reports. http://hdr.undp.org/en/content/table-2-human-development-index-trends-1980-2013
- United Nations High-Level Panel of Eminent Persons on the Post-2015 Development Agenda (UNHLP). (2013). A New Global Partnership: Eradicate Poverty and Transform Economies through Sustainable Development. Report to the UN Secretary-General, 30 May. http://www.un.org/sg/management/pdf/ HLP_P2015_Report.pdf
- United Nations Technical Support Team (2013). TST Issues Brief: Means of Implementation; Global Partnership for achieving sustainable development. http://sustainabledevelopment.un.org/content/ documents/2079Issues%20Brief%20Means%20of%20Implementation%20Final_TST_141013.pdf
- United Nations Technical Support Team. (2014). TST Issue Brief: Conflict Prevention, Post-conflict Peacebuilding and the Promotion of Durable Peace, Rule of Law, and Governance. http://sustainabledevelopment.un.org/content/documents/2639lssues%20Brief%20on%20Peace%20etc_
- United Nations Technical Support Team. (n.d.). TST Issues Brief: Means of Implementation; Global Partnership for achieving sustainable development. New York: UN TST. http://sustainabledevelopment. un.org/content/documents/2079Issues%20Brief%20Means%20of%20Implementation%20Final_ TST_141013.pdf
- United States Agency International Development (USAID). (2014, August 31). USAID Vietnam Clean Energy Program: Off-grid Opportunities and Challenges in Vietnam. http://pdf.usaid.gov/pdf_docs/PA00JK9F.pdf
- United States Department of Agriculture (USDA). (2014). Percent of consumer expenditures spent on food, alcoholic beverages, and tobacco that were consumed at home, by selected countries, 2013. <u>http://www.ers.usda.gov/data-products/food-expenditures.aspx#26654</u>
- U.S. Commercial Service (2014). "Vietnam Market for Power Generation, Transmission and Distribution." http://www.export.gov/vietnam/build/groups/public/@eg_vn/documents/webcontent/eg_vn_076818. pdf
- Vietnam Academy of Social Sciences. (2011). Poverty Reduction in Vietnam: Achievements and Challenges. http://en.vass.gov.vn/noidung/anpham/Lists/SachToanVan/Attachments/23/Poverty_Assessment.pdf
- Viet Nam News (VNS). (2014). New hi-tech parks target innovation in agricultural production http:// vietnamnews.vn/opinion/252251/new-hi-tech-parks-target-innovation-in-agricultural-production.html
- Vietnam Plus (2013). "Vietnam strives for sustainable poverty reduction: Deputy PM." 8 November 2013. http://en.vietnamplus.vn/vietnam-strives-for-sustainable-poverty-reduction-deputy-pm/51827.vnp
- World Bank (n.d.). "GINI index (World Bank estimate)." Available online at http://data.worldbank.org/ indicator/SI.POV.GINI?page=5
- World Bank. (2006). Vietnam Electric Power Sector: Meeting Challenge of Rapid Growth.
- World Bank. (2011). Vietnam Development Report 2011: Natural Resources Management. http://www. vietnamica.net/wp-content/uploads/2012/01/VDR2011.pdf

- World Bank. (2012). 2012 Vietnam Poverty Assessment: Well Begun, Not Yet Done: Vietnam's Remarkable Progress on Poverty Reduction and the Emerging Challenges. http://documents.worldbank.org/ curated/en/2013/08/18124050/2012-vietnam-poverty-assessment-well-begun-not-yet-done-vietnamsremarkable-progress-poverty-reduction-emerging-challenges
- World Bank. (2013). Vietnam and Energy. http://web.worldbank.org/WBSITE/EXTERNAL/COUNTRIES/ EASTASIAPACIFICEXT/VIETNAMEXTN/0,,contentMDK:20506969~pagePK:141137~piPK:141127~theSite PK:387565,00.html

World Bank. (2014a). Poverty gap at \$2 a day (PPP) (%). http://data.worldbank.org/indicator/SI.POV.GAP2

World Bank. (2014b). CO₂ emissions (metric tons per capita). http://data.worldbank.org/indicator/EN.ATM. C02E.PC

ANNEXES

Annex 1: Selection of legal documents in Viet Nam pertaining to multidimensional poverty

Dimension	Indicators	Deprivation threshold	Legal documents
Education	Highest educational attainment of household members (aged 15–30)	At least one household member (aged 15–30) who does not attend school or does not have a high school diploma	Constitution 2013 Resolution 15/NQ-TW Resolution 41/2000/QH10
	School attendance of household members (aged 5–15)	Any school-aged child (aged 5–15) that does not attend school	Constitution 2013 Law on Education 2005 Resolution 15/NQ-TW Law on child protection, care and education
Healthcare	Access to healthcare service	Any sick household member who does not receive medical treatment	Constitution 2013 Law on healthcare
	Health insurance	At least one household member who does not hold a health insurance card	Constitution 2013 Law on health insurance Resolution 15/NQ-TW
Living standard	Shelter	Whether the household resides in 1. Semi-permanent or temporary housing Or 2. Housing per capita below 8m ²	Resolution 15/NQ-TW Law on housing Resolution no. 10/NQ-CP Decision 2127/QD-TTg
	Clean water	The household's access to safe drinking water	Standard of the Ministry of Health
	Sanitation	Whether the household has sanitation facility	Standard of the Ministry of Health
Social Insurance and Security	Social insurance	At least one working household member who does not have social insurance	Constitution 2013 Law on social insurance Resolution 15/NQ-TW
	Social security	At least one household member who is beneficiary of social protection	Constitution 2013 Law on child protection, care and education Law on the elderly
Access to information	Access to telecommunication service	Whether any household member uses a mobile phone or accesses the Internet	Law on telecommunications
	Assets to access to telecommunication service	Whether the household has any of following items: TV, radio, computer, etc.	Law on telecommunications

Annex 2: List of tasks, projects and implementation programmes of the national action plan for sustainable development stage 2013–2015

No.	Ministry	Tasks
1	Ministry of Planning & Investment	 Develop the Circular, guiding the implementation of sustainable development strategy in Viet Nam in the period 2011-2020 Develop the programme or action plan for ministries, sectors and localities, to implement the Sustainable Development Strategies Develop the electronic website of the National Council on Sustainable Development and Competitiveness Enhancement Integrate sustainable development into socio-economic and sectoral development strategies, and development plans Develop and implement the sustainable development models in various areas in Viet Nam Implement the Green Growth Strategy, step by step Raise funds for implementing the sustainable development strategies Enhance the role and responsibilities, and strengthen the participation of business, political organisations, socio-society organisations, professional organisations, non-governmental organisations and communities
2	Ministry of Justice	• Review the legal document system and applicable policies, proposing amendments and necessary supplements to improve the legal framework for the implementation of sustainable development
3	Ministry of Interior	Complete organisation system at all levels to implement sustainable development management
4	Ministry of Finance	 Develop the programme or action plan for ministries, sectors and localities to implement the Sustainable Development Strategies Establish national sustainable development funds Develop mechanisms and policies in order to attract financial resources for sustainable investment
5	Ministry of Information & Communications	• Strengthen the role and involvement of the media in the implementation of sustainable development
7	Ministry of Agriculture & Rural Development	 Develop and implement a community sustainable development model Develop the market for environmentally friendly agricultural products
8	Ministry of Industry & Trade	Develop and implement the clean-energy development model
9	Ministry of Construction	Research and calculate the indicators for green gross domestic product
11	Ministry of Foreign Affairs	Research and establish the regionally-based Green Development Center
12	Ministry of Labor, War Invalids, & Social Welfare	Create sustainable employment
13	Ministry of Natural Resources & Environment	Develop the market for environmentally-friendly products
14	Ministry of Science & Technology	• Enhance the scientific and technological capacity for scientific and technological organisations to serve sustainable development





This publication was co-funded by Government of Sweden through the Regional Asia Environment Conference Support Programme.



ASEF's contribution is with the financial support of the European Union.



www.asef.org T +65 68749700 E info@asef.org 31 Heng Mui Keng Terrace, Singapore 119595